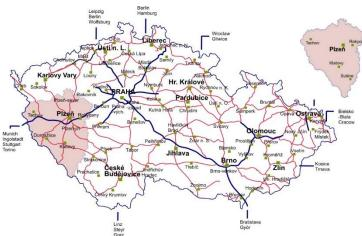
PLZEN REGION

Regional office Plzen; Tel: +420 296 342 965; plzen@czechinvest.org; www.czechinvest.org; www.czechinvest.org; plzensky-krai; plzensky-krai; plae; <a href





BASIC	
Capital	Plzen
Population of capital city (2016)	169,858
Total population – region (2016)	576,616
Labour force – region (2015)	298,944
Population density	76.3

Source: Czech Statistical Office, 2016

GDP IN REGION 2014			
	Total (mil.EUR)	Per capita (EUR)	
Plzen	8,008	13,951	
Share of GDP of CR	5.2 %		
Regional GDP per capita, EU 28 = 100	8.3 %		

Source: Czech Statistical Office, 2016

FOREIGN DIRECT INVESTMENT 2014		
Region	EUR mil.	
Plzen	3,287.9	
Czech Republic Total	100,075.8	

Source: Czech National Bank, 2016

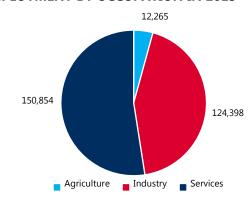
EMPLOYMENT BY SELECTED SECTORS 2015			
CZ-NACE code	Empl.		
Mining and quarrying	865		
Manufacturing	97,230		
Electricity, gas, steam and air condit. supply	2,698		
Construction	20,623		
Information and communication	4,457		
Financial and insurance activities	3,527		
TOTAL	287,516		

Source: Czech Statistical Office, 2016

AVERAGE UNEMPLOYMENT RATE				

Source: Ministry of Labour and Social Affairs, 2016

EMPLOYMENT BY OCCUPATION IN 2015



Source: Czech Statistical Office, 2016

EDUCATION 2015/2016			
Plzen Region	Schools	Students	Graduates
Training centre	26	5,074	1,259
Secondary specialized school	37	10,625	1,881
Higher professional school	5	1,553	352
University	1	11,526	2,903

Source: Ministry of Education, Youth and Sport, 2016

LANGUAGE SKILLS IN THE POPULATION (in %)		
Plzen Region	Language skill – all levels	
English	44.6	
German	49.3	
Russian	38.0	

Note: All levels – fluent, active, passive

Source: STEM, June 2014

Regional office Plzen; Tel: +420 296 342 965; plzen@czechinvest.org; www.czechinvest.org/plzensky-kraj



GROSS MONTHLY WAGES (MEDIAN) FOR SELECTED POSITIONS 2015 (EUR) Czech **Position** Region Republic **Manufacturing managers** 1.882 1,929 in manufacturing **Mechanical engineers** 1,460 1,570 **Electrical engineers** NA 1,559 **Accountants** NA 1,361 **Economists** NA 1,511 **Electrical engineering** 1,272 1,228 technicians Mechanical engineering 1,186 1,111 technicians **Secretaries** 681 766 **Toolmakers and related** 879 845 workers **Mechanical machinery** NA 849 assemblers **Electrical and electronic** 811 712 equipment assemblers Manufacturing labourers 696 631

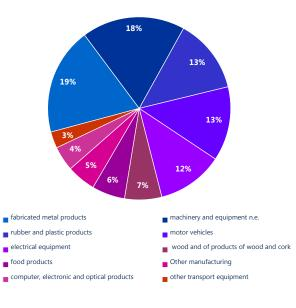
Source: Ministry of Labour and Social Affairs, 2016

TRAVEL DISTANCES		
From	To Prague Airport	
Plzen	87 km	
Domazlice	144 km	
Klatovy	125 km	
Rokycany	75 km	

Source: Google Route Planner, 2016

TOP 10 INDUSTRIES BY CZ-NACE IN 2014

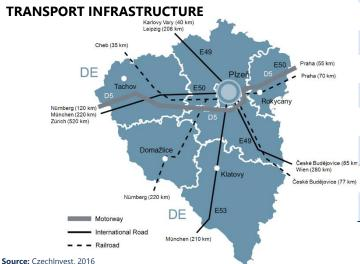
Number of enterprises* in manufacturing: 157**



*with 100+ employees

Source: Czech Statistical Office, 2016

TRANSPORT INFRASTRUCTURE



TOP 20 COMPANIES IN MANUFACTURING INDUSTRY (RANKED BY TURNOVER (mil./EUR))				
Company	Location	Sector	Turnover	Employees
Panasonic AVC Networks Czech	Plzen	Man. of consumer electronics	841	1,000 – 1,499
Plzensky Prazdroj	Plzen	Man. of beer	548	2,000 – 2,499
Borgers CS	Plzen	Man. of other parts for motor vehicles	410	2,000 – 2,499
Jtekt Automotive Czech Plzen	Plzen	Man. of other parts for motor vehicles	400	500 - 999
Daikin Industries Czech Republic	Plzen	Man. of non-domestic cooling and vent. equipment	396	1,000 – 1,499
Doosan Skoda Power	Plzen	Man. of engines and turbines	380	1,000 – 1,499
International Aut. Components Group	Prestice	Man. of other parts for motor vehicles	237	2,000 – 2,499
Grammer CZ	Tachov	Man. of other parts for motor vehicles	224	1,500 – 1,999
Skoda Transportation, a.s.	Plzen	Man. of railway locomotives and rolling stock	216	1,000 – 1,499
Ideal Automotive Bor	Bor	Man. of other parts for motor vehicles	209	2,000 – 2,499
MD Elektronik	Chotesov	Man. of other electronic and electric wires and cables	199	2,500 – 2,999
HP-Pelzer	Plzen	Man. of other parts for motor vehicles	198	1,500 – 1,999
Skoda Electric, a.s.	Plzen	Man. of electric motors, generators and transformers	172	500 - 999
Lasselsberger	Plzen	Man. of ceramic tiles and flags	153	1,500 – 1,999
Faurecia Plzen	Uherce	Man. of other parts for motor vehicles	130	500 – 999
Skoda JS, a.s.	Plzen	Man. of steam generators	108	1,000 – 1,499
Brush SEM	Plzen	Man. of electric motors, generators and transformers	105	500 - 999
Zodiac Galleys Europe	Plzen	Man. of air and spacecraft and related machinery	102	500 - 999
ZF Stankov	Stankov	Man. of other parts for motor vehicles	100	100 - 199
Stora Enso Wood Products Plana Source: Bisnode, Company	Plana	Sawmilling and planing of wood	99	200 - 249

Source: Bisnode, Company Monitor, 2016

^{**}a lot of companies have its headquarters located in Prague, yet having production facility in other region