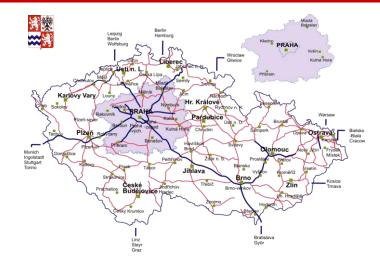
CENTRAL BOHEMIA REGION

Regional office Central Bohemia and Prague; Tel: +420 296 342 536; praha@czechinvest.org; www.czechinvest.org/stredocesky-kraj-praha





BASIC		
Total population – region (2012)	1,291,816	
Labour force – region (2012)	879,995	
Population density	114	
Source: Czech Statistical Office, 2013		

GDP IN REGION 2011		
	Total (mil.EUR)	Per capita (EUR)
Central Bohemia	16,719	13,251
Share of GDP of CR	10.7%	
Regional GDP per capita, EU 27 = 100	71	

FOREIGN DIRECT INVESTMENT 2011 Region EUR ths. Central Bohemia 9,873,349

Czech Republic Average

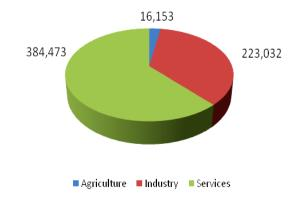
Source: Czech National Bank, CzechInvest, 2013

6,656,012

EMPLOYMENT BY SELECTED SECTORS 2012		
CZ-NACE code	Empl.	
Mining and quarrying	2,029	
Manufacturing	156,159	
Electricity, gas, steam and air condit. supply	4,952	
Construction	54,198	
Information and communication	17,797	
Financial and insurance activities	22,256	
TOTAL	623,657	
Source: Czech Statistical Office, 2013		

AVERAGE UNEMPLOYMENT RATE			
	2012	June 2013	
Central Bohemia Region	4.6	6.2	
Czech Republic	7.0	7.3	
Source: Czech Statistical Office, 2013			

EMPLOYMENT BY OCCUPATION IN 2012



Source: Czech Statistical Office, 2013

EDUCATION 2012/2013				
	Schools	Students	Graduates	
Training centres	72	10,164	2,803	
Secondary specialized schools	128	32,981	6,770	
Higher professional schools	20	2,759	711	
Universities	4	1,398	189	
Source: Ministry of Education, Youth and Sport, 2013				

LANGUAGES AT UNIVERSITIES		
Region Central Bohemia	Students of the language	
English	1,063	
German	446	

Source: Ministry of Education, Youth and Sport, 2012

CENTRAL BOHEMIA REGION

Regional office Central Bohemia and Prague; Tel: +420 296 342 536; praha@czechinvest.org; www.czechinvest.org/stredocesky-kraj-praha



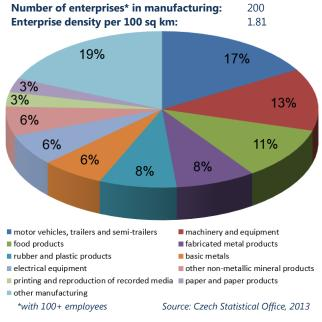
GROSS MONTHLY WAGES (MEDIAN) FOR SELECTED POSITIONS 2012 (EUR)		
Position	Region	CR
Manufacturing managers in manufacturing	2,462	1,956
Mechanical engineers	1,862	1,564
Electrical engineers	1,531	1,552
Accountants	1,602	1,336
Economists	NA	1,600
Electrical engineering technicians	1,399	1,264
Mechanical engineering technicians	1,263	1,105
Secretaries	947	911
Toolmakers and related workers	988	943
Mechanical machinery assemblers	998	711
Electrical and electronic equipment assemblers	NA	694
Manufacturing labourers	623	566
Course Minister of Lobo		Aff-1- 2012

Source: Ministry of Labour and Social Affairs, 2013

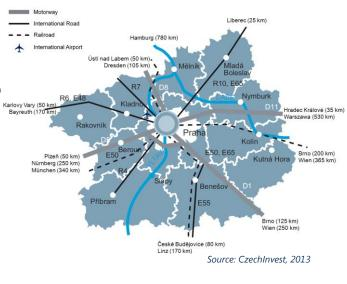
TRAVEL DISTANCES			
From		To Prague Airport	
Kladno		17 km	
Kolín		90 km	
Mladá Boleslav		73 km	
Mělník		50 km	
	Source: G	coala Pouto Plannar 2012	

Source: Google Route Planner, 2013

COMPANIES BY PRODUCTION IN 2011



TRANSPORT INFRASTRUCTURE



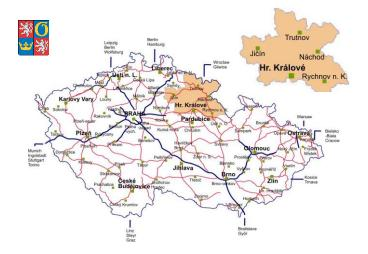
TOP 20 COMPANIES IN MANUFACTURING INDUSTRY (RANKED BY TURNOVER (mil./EUR))				
Company	Location	Sector	Turnover	Employees
Skoda Auto	Mlada Boleslav	Automotive Industry	8,914	10,000 - and more
TPCA Czech	Kolin	Automotive Industry	1,640	2,000 - 2,499
Synthos Kralupy	Kralupy	Man. of plastics	662	500 – 999
Valeo Autoklimatizace	Rakovnik	Automotive Industry	399	500 – 999
SAS Autosystemtechnik	Mlada Boleslav	Automotive Industry	355	250 – 499
Behr Czech	Mnichovo Hradiste	Automotive Industry	298	1,000 - 1,499
Spolana	Neratovice	Man. of plastics	237	500 –999
Eberspächer	Rakovnik	Automotive Industry	236	500 – 999
Lego Production	Kladno	Toys	227	1,500 - 1,999
Tereos TTD	Dobrovice	Food and industrial production	222	500 - 999
Kostal CR	Zdice	Electronic Industry	217	1,000 - 1,499
Phoenix-Zeppelin	Modletice	Engineering	202	250 – 499
Safina	Vestec	Precious metals production	197	200 - 249
Butadien Kralupy	Kralupy nad Vltavou	Man. of chemicals	195	25 - 49
ZZN Polabi	Kolin	Man. of feeds for farm animals	177	250 - 499
Carrier Refrigeration Operation	Beroun	Man. of cooling machinery	175	1,000 - 1,499
Faurecia Exhaust Systems	Bakov nad Jizerou	Automotive Industry	157	500 - 999
Aero Vodochody	Odolena Voda	Aerospace Industry	214	1,000 - 1,499
Doosan Bobcat Manufacturing	Dobris	Man. of machinery	133	250 - 499
Valeo Vymeniky Tepla	Zebrak	Man. of cooling, ventilation equip.	124	500 - 999

Source: Bisnode, Company Monitor, 2013

HRADEC KRALOVE REGION

Regional office Hradec Kralove; Tel: +420 495 817 711; hradeckralove@czechinvest.org; www.czechinvest.org/kralovehradecky-kraj





BASIC	
Capital	Hradec Kralove
Population of capital city (2013)	93,490
Total population – region (2012)	552,946
Labour force – region (2012)	370,894
Population density	116.5
Source: Czech Statistical Office, 2013	

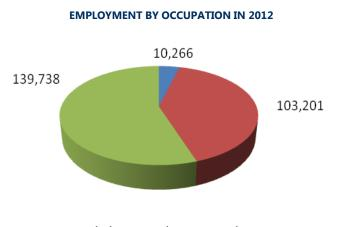
GDP IN REGION 2011		
	Total (mil.EUR)	Per capita (EUR)
Hradec Kralove	7,106	12,825
Share of GDP of CR	4.5%	
Regional GDP per capita, EU 27 = 100	69	

FOREIGN DIRECT INVESTMENT 2011		
Region	EUR ths.	
Hradec Kralove	1,845,730	
Czech Republic Average 6,656,012		

Source: Czech National Bank, CzechInvest, 2013

EMPLOYMENT BY SELECTED SECTORS 2012		
CZ-NACE code	Empl.	
Mining and quarrying	736	
Manufacturing	78,867	
Electricity, gas, steam and air condit. supply	2,524	
Construction	18,542	
Information and communication	5,215	
Financial and insurance activities	5,209	
TOTAL	253,206	
Source: Czech Statistical Office, 2013		

AVERAGE UNEMPLOYMENT RATE			
2012 June 2013			
Hradec Králové Region	7.1	6.4	
Czech Republic 7.0 7.3			
Source: Czech Statistical Office, 2013			



■ Agriculture ■ Industry ■ Services

EDUCATION 2012/2013			
	Schools	Students	Graduates
Training centre	39	6,105	1,720
Secondary specialized school	70	20,265	4,608
Higher professional school	10	968	249
University	1	9,152	2,019
Source: Ministry of Education, Youth and Sport, 2013			

LANGUAGES AT UNIVERSITIES		
Hradec Kralove Region Students of the language		
English		2,868
German	856	
Source: Ministry of Education, Youth and Sport, 2012		

HRADEC KRALOVE REGION

Regional office Hradec Kralove; Tel: +420 495 817 711; hradeckralove@czechinvest.org; www.czechinvest.org/kralovehradecky-kraj

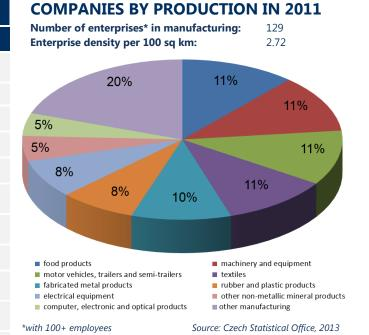


GROSS MONTHLY WAGES (MEDIAN) FOR SELECTED POSITIONS 2012 (EUR)		
Position	Region	CR
Manufacturing managers in manufacturing	1,859	1,956
Mechanical engineers	NA	1,564
Electrical engineers	1,678	1,552
Accountants	NA	1,336
Economists	1,494	1,600
Electrical engineering technicians	1,241	1,264
Mechanical engineering technicians	1,013	1,105
Secretaries	803	911
Toolmakers and related workers	810	943
Mechanical machinery assemblers	971	711
Electrical and electronic equipment assemblers	NA	694
Manufacturing labourers	618	566

Source: Ministry	of Labour and	Social Affairs, 2013
------------------	---------------	----------------------

TRAVEL DISTANCES		
From	To Prague Airport	
Hradec Kralove	140 km	
Trutnov	181 km	
Nachod	179 km	
Jicin	120 km	
Source: Google Route Planner 201		

Source: Google Route Planner, 2013



TRANSPORT INFRASTRUCTURE



Source: CzechInvest, 2013

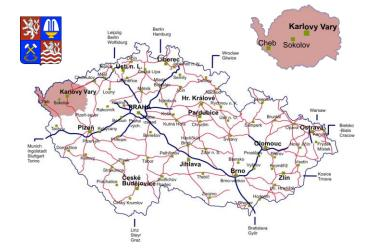
TOP 20 COMPANIES IN MANUFACTURING INDUSTRY (RANKED BY TURNOVER (mil./EUR))

Company	Location	Sector	Turnover	Employees
Continental Automotive	Jicin	Man. of parts for motor vehicles	1,591	5,000 – 9,999
Juta	Dvur Kralove	Weaving of textiles	230	2,000 – 2,499
Esab Vamberk	Vamberk	Wire drawing	206	500 - 999
Tyco Electronics	Trutnov	Man. of electricity distribution	165	1,000 - 1,499
nkt cables	Vrchlabi	Man. of elec. wires and cables	149	250 - 499
Ardagh Metal Packaging	Skrivany	Man. of light metal packaging	126	250 – 499
Karsit Holding	Jaromer	Man. of parts for motor vehicles	122	500 – 999
Rubena	Hradec Kralove	Man. of rubber	104	1,500 – 1,999
Kingspan	Hradec Kralove	Man. of insulation panels	89	250 - 499
Assa Abloy	Rychnov nad Kneznou	Man. of door equipment	81	1,000- 1,499
Veba, textilni zavody	Broumov	Man. of textiles	80	1,000 - 1,499
Federal-Mogul Friction Products	Kostelec nad Orlici	Man. of parts for motor vehicles	77	500 - 999
CEZ Mereni	Hradec Kralove	Man. appliances for measuring, testing, navigation	76	1,000 - 1,499
Ammann	Nove Město nad Metuji	Engineering	70	500 - 999
Ametek elektromotory	Nachod	Man. of motors, transformers	65	250 - 499
Ronal CR	Jicin	Casting of light metals	60	1,000 - 1,499
Saar Gummi	Cerveny Kostelec	Man. of rubbers	60	500 - 999
Argo-Hytos	Vrchlabi	Man. of engines	48	500 - 999
Bühler Motor	Hradec Kralove	Man. of motors	48	250 - 499
mdexx Magnetronic Devices	Trutnov	Man. of power supplies, transformers	45	250 - 499

KARLOVY VARY REGION

Regional office Karlovy Vary; Tel: +420 353 227 919; karlovyvary@czechinvest.org; www.czechinvest.org/karlovarsky-kraj





BASIC	
Capital	Karlovy Vary
Population of capital city (2013)	50,172
Total population – region (2012)	301,726
Labour force – region (2012)	207,513
Population density	93.0
Source: Czech Statistical Office, 2013	

GDP IN REGION 2011		
Total (mil.EUR)	Per capita (EUR)	
3,200	10,578	
2.0%		
57		
	(mil.EUR) 3,200 2.0%	

Source: Czech Statistical Office, 2013

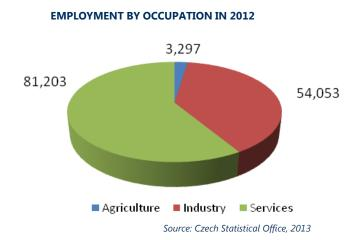
FOREIGN DIRECT INVESTMENT 2011		
Region EUR ths.		
Karlovy Vary	763,040	
Czech Republic Average 6,656,012		

Source: Czech National Bank, CzechInvest, 2013

EMPLOYMENT BY SELECTED SECTORS 2012		
CZ-NACE code	Empl.	
Mining and quarrying	4,506	
Manufacturing	35,689	
Electricity, gas, steam and air condit. supply	1,180	
Construction	10,972	
Information and communication	1,256	
Financial and insurance activities	2,226	
TOTAL	138,553	

Source: Czech Statistical Office, 2013

AVERAGE UNEMPLOYMENT RATE				
2012 June 2013				
Karlovy Vary Region	10.5	8.7		
Czech Republic	7.0	7.3		
Source: Czech Statistical Office, 2013				



EDUCATION 2012/2013					
	Schools	Students	Graduates		
Training centre	21	3,361	814		
Secondary specialized school	34	9,289	1,767		
Higher professional school	4	454	121		
University	1	607	259		

Source: Ministry of Education, Youth and Sport, 2013

LANGUAGES AT UNIVERSITIES		
Karlovy Vary Region Students of the language		
504		
198		

Source: Ministry of Education, Youth and Sport, 2012

KARLOVY VARY REGION

Regional office Karlovy Vary; Tel: +420 353 227 919; karlovyvary@czechinvest.org; www.czechinvest.org/karlovarsky-kraj

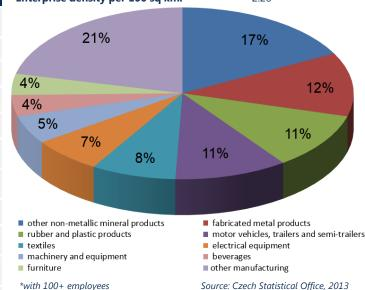


GROSS MONTHLY WAGES (MEDIAN) FOR SELECTED POSITIONS 2012 (EUR)			
Position	Region	CR	
Manufacturing managers in manufacturing	1,756	1,956	
Mechanical engineers	1,548	1,564	
Electrical engineers	NA	1,552	
Accountants	NA	1,336	
Economists	NA	1,600	
Electrical engineering technicians	NA	1,264	
Mechanical engineering technicians	NA	1,105	
Secretaries	838	911	
Toolmakers and related workers	902	943	
Mechanical machinery assemblers	759	711	
Electrical and electronic equipment assemblers	575	694	
Manufacturing labourers	NA	566	

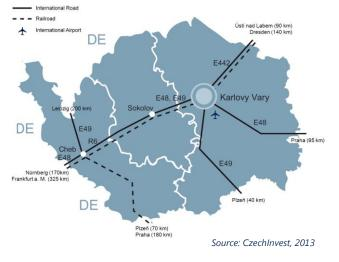
Source: Ministry of Labour and Social Affairs, 2013

TRAVEL DISTANCES		
From		To Prague Airport
Karlovy Vary		120 km
Cheb		167 km
Sokolov		141 km
Marianske Lazne		165 km
	Source: Google Route Planner, 2013	





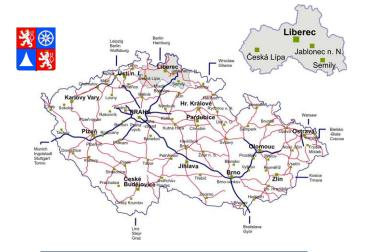
TRANSPORT INFRASTRUCTURE



TOP 20 COMPANIES IN MANUFACTURING INDUSTRY (RANKED BY TURNOVER (mil./EUR))

CompanyLocationSectorTurnoverEmployeeWitte NejdekNejdekMan. of locks2331,499 – 1,9Momentive Specialty ChemicalsSokolovMan. of chemicals181250 - 499Karlovarske mineralni vodyKarlovy VaryMineral waters production60250 - 499Jan BecherKarlovy VaryMan. of alcoholic beverages58100 - 199Trelleborg LesinaChebMan. of other rubber products56100 - 199Petainer Czech HoldingsChodovMan. of plastics56100 - 199KE OstrovOstrovMan. of prepared feeds for farm animals41250 - 499JSP InternationalChebMan. of plastics2450 - 99Karlovarská KorunníStraz nad Ohri han. of soft drinks2150 - 99NejdekPrep. and spin. of textile fibres20250 - 499Slevarna HeunischKrasnaMan. of metal products20 - 249	
Momentive Specialty ChemicalsSokolovMan. of chemicals181250 - 499Karlovarske mineralni vodyKarlovy VaryMineral waters production60250 - 499Jan BecherKarlovy VaryMan. of alcoholic beverages58100 - 199Trelleborg LesinaChebMan. of other rubber products56100 - 199Petainer Czech HoldingsChodovMan. of plastics56000 - 199AgronaNebaniceMan. of prepared feeds for farm animals4550 - 99JSP InternationalChebMan. of plastics2450 - 99Karlovarská KorunníStraz nad OhrMan. of soft drinks2150 - 99Karlovarská KorunníStraz nad OhrMan. of soft drinks2150 - 99Karlovarská KorunníKrasliceMan. of car equipment18200 - 249Slevarna HeunischKrasnaMan. of metal products18200 - 249	S
Specialty ChemicalsSokolovMan. of chemicals181250 - 499Karlovarske mineralni vodyKarlovy VaryMineral waters production60250 - 499Jan BecherKarlovy VaryMan. of alcoholic beverages58100 - 199Trelleborg LesinaChebMan. of other rubber products56100 - 199Petainer Czech HoldingsChodovMan. of plastics56100 - 199AgronaNebaniceMan. of prepared feeds for farm animals4550 - 99JSP InternationalChebMan. of plastics2450 - 99Karlovarská KorunníStraz nad Ohri krasliceMan. of soft drinks2150 - 99Karlovarská KorunníStraz nad Ohri krasliceMan. of soft drinks2150 - 99Stevarna HeunischKrasnaMan. of car equipment18200 - 249Slevarna HeunischKrasnaMan. of metal products18250 - 499	99
mineralni vodyKarlovy Varyproduction60250 - 499Jan BecherKarlovy VaryMan. of alcoholic beverages58100 - 199Trelleborg LesinaChebMan. of other rubber products56100 - 199Petainer Czech HoldingsChodovMan. of plastics56100 - 199AgronaNebaniceMan. of prepared feeds for farm animals4550 - 99KE OstrovOstrovMan. of plastics2450 - 99JSP InternationalChebMan. of soft drinks2150 - 99Karlovarská KorunníStraz nad OhriMan. of soft drinks2150 - 99Nejdecka cesarna vlnyNejdekPrep. and spin. of equipment20250 - 499Slevarna HeunischKrasnaMan. of metal products18200 - 249	
Jan BecherKarlovy Varybeverages58100 - 199Trelleborg LesinaChebMan. of other rubber products56100 - 199Petainer Czech HoldingsChodovMan. of plastics56100 - 199AgronaNebaniceMan. of prepared feeds for farm animals4550 - 99KE OstrovOstrovMan. of plastics2450 - 99JSP InternationalChebMan. of soft drinks2150 - 99Karlovarská KorunníStraz nad Ohri hejdecka cesarna vlnyMan. of soft drinks2150 - 99Slevarna HeunischKrasnaMan. of car equipment18200 - 249	
Trelleborg LesinaChebrubber products56100 - 199Petainer Czech HoldingsChodovMan. of plastics56100 - 199AgronaNebaniceMan. of prepared feeds for farm animals4550 - 99KE OstrovOstrovManufacture of electrical equipment41250 - 499JSP InternationalChebMan. of plastics2450 - 99Karlovarská KorunníStraz nad OhriMan. of soft drinks2150 - 99Nejdecka cesarna vlnyNejdekPrep. and spin. of textile fibres20250 - 499Gar TrimKrasliceMan. of metal products18200 - 249	
HoldingsChodovMan. of plastics56100 - 199AgronaNebaniceMan. of prepared feeds for farm animals4550 - 99KE OstrovOstrovManufacture of electrical equipment41250 - 499JSP InternationalChebMan. of plastics2450 - 99Karlovarská KorunníStraz nad OhriMan. of soft drinks2150 - 99Nejdecka cesarna vlnyNejdekPrep. and spin. of textile fibres20250 - 499Car TrimKrasliceMan. of car equipment18200 - 249Slevarna HeunischKrasnaMan. of metal products18250 - 499	
AgronaNebanicefeeds for farm animals4550 - 99KE OstrovOstrovManufacture of electrical equipment41250 - 499JSP InternationalChebMan. of plastics2450 - 99Karlovarská KorunníStraz nad OhriMan. of soft drinks2150 - 99Nejdecka cesarna vlnyNejdekPrep. and spin. of textile fibres20250 - 499Car TrimKrasliceMan. of car equipment18200 - 249Slevarna HeunischKrasnaMan. of metal products18250 - 499	
KE OstrovOstrovelectrical equipment41250 - 499JSP InternationalChebMan. of plastics2450 - 99Karlovarská KorunníStraz nad OhriMan. of soft drinks2150 - 99Nejdecka cesarna vlnyNejdekPrep. and spin. of textile fibres20250 - 499Car TrimKrasliceMan. of car equipment18200 - 249Slevarna HeunischKrasnaMan. of metal products18250 - 499	
Karlovarská KorunníStraz nad OhriMan. of soft drinks2150 – 99Nejdecka cesarna vlnyNejdekPrep. and spin. of textile fibres20250 - 499Car TrimKrasliceMan. of car equipment18200 - 249Slevarna HeunischKrasnaMan. of metal 18250 - 499	
KorunníStraz nad OhriMan. of soft drinks2150 – 99Nejdecka cesarna vlnyNejdekPrep. and spin. of textile fibres20250 - 499Car TrimKrasliceMan. of car equipment18200 - 249Slevarna HeunischKrasnaMan. of metal 18250 - 499	
VinyNejdektextile fibres20250 - 499Car TrimKrasliceMan. of car equipment18200 - 249Slevarna HeunischKrasnaMan. of metal 18250 - 499	
Car TrimKrasliceequipment18200 - 249Slevarna HeunischKrasnaMan. of metal products18250 - 499	
Slevarna Heunisch Krasna products 18 250 - 499	
Thun 1794Nova RoleMan. of porcelain products17500 - 999	
Lindner Türen - FassadenOstrovMan. of doors and windows1750 - 99	
VInap Nejdek Man. of textiles 16 200 - 249	
MoserKarlovy VaryMan. of Bohemian glass14250 - 499	
OK STS TouzimTouzimMan. of warehouse equipment13200 - 249	
Pekosa Chodov Chodov Man. of food 13 250 - 499	
HF-Czechforge Cheb Man. of metal products 13 100 - 199	





BASIC
DASIC

BASIC	
Capital	Liberec
Population of capital city (2013)	102,113
Total population – region (2012)	438,594
Labour force - region (2012)	298,427
Population density	139.2
Source: Czech	Statistical Office, 2013

GDP IN REGION 2011

	Total (mil.EUR)	Per capita (EUR)
Liberec	4,973	11,378
Share of GDP of CR	3.2%	
Regional GDP per capita, EU 27 = 100	61	

FOREIGN DIRECT INVESTMENT 2011 Region EUR ths. Liberec 2,271,907 Czech Republic Average 6,656,012

Source: Czech National Bank, CzechInvest, 2013

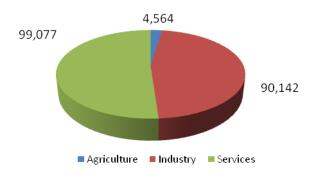
EMPLOYMENT BY SELECTED SECTORS 2012					
CZ-NACE code			Empl.		
Mining and quarrying	g		968		
Manufacturing			69,608		
Electricity, gas, steam and air condit. supply			0,646		
Construction			16,986		
Information and communication			3,114		
Financial and insuran activities	ice		4,784		
TOTAL			193,783		
	~	~		1.00	0.01.0

Source: Czech Statistical Office, 2013

AVERAGE UNEMPLOYMENT RATE				
	2012	June 2013		
Liberec Region	9.3	7.9		
Czech Republic	7.0	7.3		
Courses Course Statistical Office 2012				

Source: Czech Statistical Office, 2013

EMPLOYMENT BY OCCUPATION IN 2012



Source: Czech Statistical Office, 2013

EDUCATION 2012/2013				
	Schools	Students	Graduates	
Training centre	18	4,499	1,137	
Secondary specialized school	48	13,224	2,464	
Higher professional school	5	480	97	
University	1	8,255	1,979	
	Courses Ministry of Education Vouth and Coast 2012			

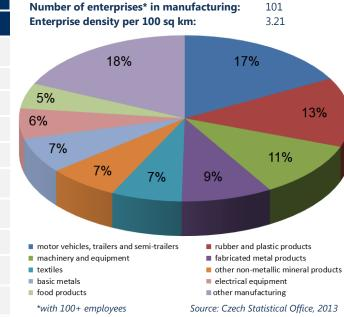
Source: Ministry of Education, Youth and Sport, 2013

LANGUAGES AT UNIVERSITIES			
Liberec Region Students of the language			
English	3,186		
German	1,084		
Source: Ministry of Education, Youth and Sport, 2012			



GROSS MONTHLY WAGES (MEDIAN) FOR SELECTED POSITIONS 2012 (EUR)			
Position	Region	CR	
Manufacturing managers in manufacturing	1,953	1,956	
Mechanical engineers	1,605	1,564	
Electrical engineers	1,674	1,552	
Accountants	1,188	1,336	
Economists	NA	1,600	
Electrical engineering technicians	1,174	1,264	
Mechanical engineering technicians	1,134	1,105	
Secretaries	NA	911	
Toolmakers and related workers	895	943	
Mechanical machinery assemblers	875	711	
Electrical and electronic equipment assemblers	NA	694	
Manufacturing labourers	NA	566	

COMPANIES BY PRODUCTION IN 2011



TRANSPORT INFRASTRUCTURE



TOP 20 COMPANIES IN MANUFACTURING INDUSTRY (RANKED BY TURNOVER (mil./EUR))

CompanyLocationSectorTurnoverEmployeesJohnson ControlsCeska LipaMan. of seats9594,000 – 4,999Denso ManufacturingLiberecAutomotive3541,500 – 1,999Magna Exteriors& InteriorsLiberecAutomotive industry3512,000 – 2,499Johnson Con.AutobaterieCeska LipaMan. of accumulators314500 - 999Monroe CzechiaHodkovice nad MohelkouAutomotive233500 - 999BentelerChrastavaAutomotive industry159500 - 999	
Denso ManufacturingLiberecAutomotive3541,500 – 1,999Magna Exteriors& InteriorsLiberecAutomotive industry3512,000 – 2,499Johnson Con.AutobaterieCeska LipaMan. of accumulators314500 - 999Monroe CzechiaHodkovice nad MohelkouAutomotive233500 - 999BentelerChrastavaAutomotive2281,000 – 1,499	
ManufacturingLiberecAutomotive3541,500 – 1,999Magna Exteriors& InteriorsLiberecAutomotive industry3512,000 – 2,499Johnson Con.AutobaterieCeska LipaMan. of accumulators314500 - 999Monroe CzechiaHodkovice nad MohelkouAutomotive233500 - 999BentelerChrastavaAutomotive2281,000 – 1,499	
InteriorsLiberecAutomotive industry3512,000 - 2,499Johnson Con.AutobaterieCeska LipaMan. of accumulators314500 - 999Monroe CzechiaHodkovice nad MohelkouAutomotive233500 - 999BentelerChrastavaAutomotive2281,000 - 1,499	
Con.AutobaterieCeska Lipaaccumulators314500 - 999Monroe CzechiaHodkovice nad MohelkouAutomotive233500 - 999BentelerChrastavaAutomotive2281,000 - 1,499Grupo AntolinChrastavaAutomotive2281,000 - 1,499	
Monroe Czechia Mohelkou Automotive 233 500 - 999 Benteler Chrastava Automotive 228 1,000 - 1,499 Grupo Antolin Chrastava Automotive 228 1,000 - 1,499	
Grupo Antolin	
Grupo Antolin	
Turnov Automotive industry 155 500 - 555	
Inteva Products Czech RepublicLiberecAutomotive156250 - 499	
Fehrer Bohemia Ceska Lipa Automotive 153 1,000 – 1,499	
Devro Jilemnice Man. of food packaging 97 1,000 – 1,499	
Knorr-BremseStraz nad NisouMan. of automotive equipment69250 - 499	
Kamax Turnov Automotive 68 250 – 499	
Bombardier TransportationCeska LipaRailway locom., rolling stock62500 - 999	
TI GroupJablonec nadMetallurgy60250 - 499AutomotiveNisou60250 - 499	
Ontex CZ Turnov Manufacture of sanitary goods 60 500 - 999	
A. Raymond JablonecJablonec nad NisouMan. of automotive equipment52200 – 249	
GEA Heat ExchangersLiberecMan. of air ventilation52500 - 999	
Sklostroj TurnovMan. of special purpose mach.43200 - 249	
Preciosa OrnelaZasadaMan. of glass40500 - 999	
Pivovar SvijanySvijanyMan. of beer38100 - 199	

Source: Ministry of Labour and Social Affairs, 2013

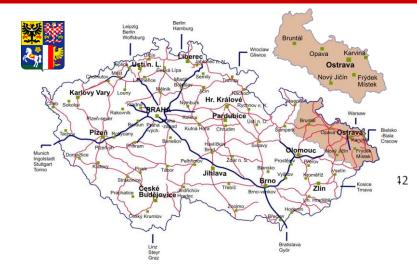
TRAVEL DISTANCES			
From		To Prague Airport	
Liberec		130 km	
Česká Lípa		100 km	
Jablonec nad Nisou		130 km	
Semily		130 km	
	Source: G	Coogle Poute Planne 2012	

Source: Google Route Planne, 2013

MORAVIA-SILESIA REGION

Regional office Moravia-Silesia; Tel: +420 595 198 480-1; ostrava@czechinvest.org; www.czechinvest.org/moravskoslezsky-kraj





BASIC		
Capital	Ostrava	
Population of capital city (2013)	297,421	
Total population – region (2012)	1,226,602	
Labour force - region (2012) 842,663		
Population density	230.4	
Source: Czech Statistical Office, 2013		

GDP IN REGION 2011				
	Total (mil.EUR)	Per capita (EUR)		
Moravia-Silesia	15,951	12,927		
Share of GDP of CR	10.2%			
Regional GDP per capita, EU 27 = 100	70			

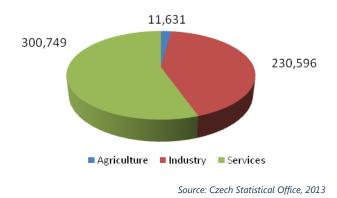
FOREIGN DIRECT INVESTMENT 2011 Region EUR ths. Negrovia Ciloria 2,271,007

Moravia-Silesia	2,271,907	
Czech Republic Average	6,656,012	
Source: Czech National Bank, CzechInvest, 2013		

EMPLOYMENT BY SELECTED SECTORS 2012		
CZ-NACE code	Empl.	
Mining and quarrying	19,231	
Manufacturing	160,848	
Electricity, gas, steam and air condit. supply	5,389	
Construction	39,204	
Information and communication	9,360	
Financial and insurance activities	11,227	
TOTAL	542,976	
Source: Czech Statistical Office, 2013		

AVERAGE UNEMPLOYMENT RATE					
2012 June 2013					
Moravia-Silesia Region	9.5	9.5			
Czech Republic 7.0 7.3					
Source: Czech Statistical Office, 2013					

EMPLOYMENT BY OCCUPATION IN 2012



EDUCATION 2012/2013			
	Schools	Students	Graduates
Training centre	57	13,114	3,466
Secondary specialized school	135	44,454	10,256
Higher professional school	13	2,868	462
University	5	40,148	10,987

Source: Ministry of Education, Youth and Sport, 2013

LANGUAGES AT UNIVERSITIES		
Moravia-Silesia Region Students of the language		
English		13,670
German	2,569	
Source: Ministry of Education, Youth and Sport, 2012		

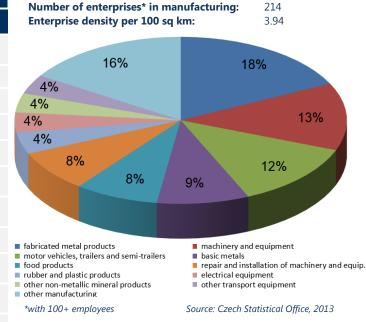
MORAVIA-SILESIA REGION

Regional office Moravia-Silesia; Tel: +420 595 198 480-1; ostrava@czechinvest.org; www.czechinvest.org/moravskoslezsky-kraj

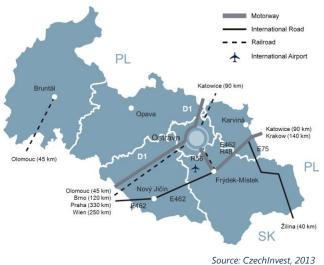


GROSS MONTHLY WAGES (MEDIAN) FOR SELECTED POSITIONS 2012 (EUR)			
Position	Region	CR	
Manufacturing managers in manufacturing	2,040	1,956	
Mechanical engineers	NA	1,564	
Electrical engineers	1,720	1,552	
Accountants	1,222	1,336	
Economists	NA	1,600	
Electrical engineering technicians	1,464	1,264	
Mechanical engineering technicians	1,093	1,105	
Secretaries	738	911	
Toolmakers and related workers	832	943	
Mechanical machinery assemblers	903	711	
Electrical and electronic equipment assemblers	NA	694	
Manufacturing labourers	600	566	

COMPANIES BY PRODUCTION IN 2011



TRANSPORT INFRASTRUCTURE



TOP 20 COMPANIES			ANKED BY IU	JRNOVER (mil./EUR))
Company	Location	Sector	Turnover	Employees
Hyundai Motor Manufacturing Czech	Nizni Lhoty	Automotive	3,103	2,500 – 2,999
Trinecke zelezarny	Trinec	Man. of iron	1,653	5,000 - 9,999
ArcelorMittal	Ostrava	Man. of iron	1,564	4,000 - 4,999
Evraz Vitkovice Steel	Ostrava	Man. of iron	717	1,000 - 1,499
Mobis Automotive Czech	Nosovice	Automotive	654	500 - 999
PEGATRON Czech	Ostrava - Hrabova	Man. of computers	577	1,000 - 1,499
Sungwoo Hitech	Ostrava	Automotive	483	1,500 - 1,999
Teva Czech Industries	Opava	Man. of basic pharm. products	357	1,500 – 1,999
Bonatrans Group	Novy Bohumin	Man. of railway locomotives	358	1,000 - 1,499
ArcelorMittal Tubular Products	Ostrava	Man. of tubes, pipes	268	1,000 - 1,499
Byttek Bohumin	Bohumin	Man. of metal products	260	2,000 - 2,499
OKK Koksovny	Ostrava	Mining	260	500 - 999
Sochorová válcovna TŽ	Trinec	Man. of metal products	255	500 - 999
Vitkovice Heavy Machinery	Ostrava	Man. of machinery	209	1,500 - 1,999
BorsodChem Mchz	Ostrava	Man. of chemicals	195	250 - 499
VITKOVICE POWER ENGIN.	Ostrava	Man. of metal structures	192	2,000 – 2,499
CEZ Distribucni sluzby	Moravska ostrava	Man. of engines	181	1,500 – 1,999
AL Invest Bridlicna	Bridlicna	Aluminium production	178	1,000 - 1,499
Hyundai Dymos	Nosovice	Automotive	172	205 - 499
Biocel Paskov	Paskov	Man. of pulp	172	250 - 499

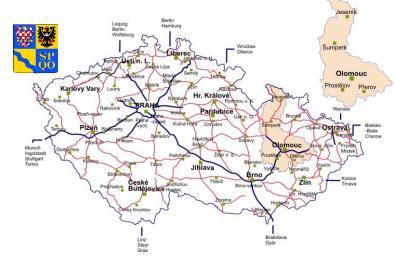
TRAVEL DISTANCES			
From	To Prague Airport	To Ostrava Airport	
Ostrava	395 km	25 km	
Opava	393 km	42 km	
Karvina	420 km	43 km	
Frydek-Mistek	390 km	24 km	

Source: Google Route Planner, 2013

Source: Ministry of Labour and Social Affairs, 2013

Regional office Olomouc; Tel: +420 587 332 188; olomouc@czechinvest.org; www.czechinvest.org/olomoucky-kraj





BASIC		
Capital	Olomouc	
Population of capital city (2013)	99,471	
Total population – region (2012)	637,609	
Labour force – region (2012)	433,446	
Population density	121.9	
Source: Czec	Source: Czech Statistical Office, 2013	

GDP IN REGION 2011			
	Total (mil.EUR)	Per capita (EUR)	
Olomouc	7,273	11,451	
Share of GDP of CR	4.7%		
Regional GDP per capita, EU 27 = 100	62		

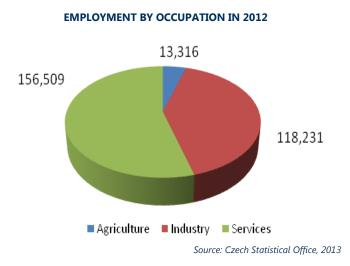
	OREIGN DIRECT INVESTMENT 2011		
Region EUR ths.		EUR ths.	
1	Olomouc	1,202,421	
	Czech Republic Average	6,656,012	

Source: Czech National Bank, CzechInvest, 2013

EMPLOYMENT BY SELECTED SECTORS 2012		
CZ-NACE code	Empl.	
Mining and quarrying	590	
Manufacturing	88,839	
Electricity, gas, steam and air condit. supply	1,495	
Construction	24,523	
Information and communication	3,875	
Financial and insurance activities	4,289	
TOTAL	288,056	
Source: Czech Statistical Office, 2013		

AVERAGE UNEMPLOYMENT RATE				
	2012	June 2013		
Olomouc Region	7.7	8.5		
Czech Republic	7.0	7.3		
	Source: Czech Statistical Office 2012			

Source: Czech Statistical Office, 2013



EDUCATION 2012/2013			
	Schools	Students	Graduates
Training centre	50	6,804	1,845
Secondary specialized school	80	23,639	5,128
Higher professional school	8	1,457	278
University	3	23,220	5,465
	Source: Ministry of Education, Youth and Sport, 2013		

LANGUAGES AT UNIVERSITIES		
Olomouc Region		Students of the language
English		6,089
German		1,195
	Source: Mini	stry of Education, Youth and Sport, 2012

OLOMOUC REGION

Regional office Olomouc; Tel: +420 587 332 188; olomouc@czechinvest.org; www.czechinvest.org/olomoucky-krai

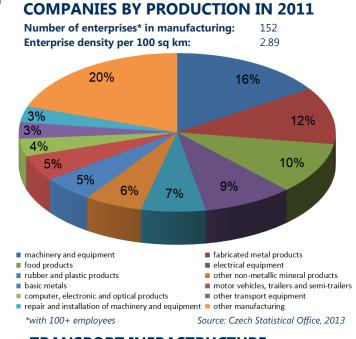


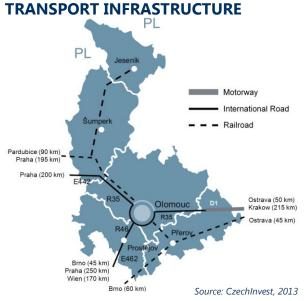
GROSS MONTHLY WAGES (MEDIAN) FOR SELECTED POSITIONS 2012 (EUR)		
Position	Region	CR
Manufacturing managers in manufacturing	1,480	1,956
Mechanical engineers	1,344	1,564
Electrical engineers	NA	1,552
Accountants	1,118	1,336
Economists	NA	1,600
Electrical engineering technicians	1,204	1,264
Mechanical engineering technicians	995	1,105
Secretaries	NA	911
Toolmakers and related workers	837	943
Mechanical machinery assemblers	NA	711
Electrical and electronic equipment assemblers	857	694
Manufacturing labourers	719	566

Source: Ministry of Labour and Social Affairs, 2013

TRAVEL DISTANCES				
From	To Prague Airport	To Brno Airport		
Olomouc	302 km	75 km		
Prostejov	284 km	57 km		
Prerov	309 km	82 km		
Sumperk	252 km	130 km		
	Source: Google Poute Planner 2013			

Source: Google Route Planner, 2013

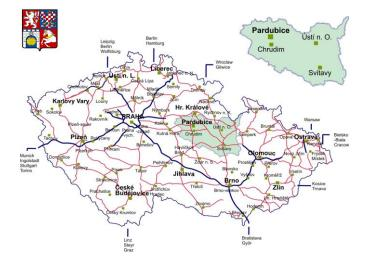




Company	Location	Sector	Turnover	Employees
Sladovny Soufflet	Prostejov	Man. of malt	244	100 - 199
Miele technika	Unicov	Man. of electronics	173	500 - 999
M.L.S. Holice	Olomouc	Man. of electric motors, generators	163	1,000 - 1,499
Unex	Uničov	Man. of metal products	151	250 – 499
Edwards	Lutin	Man. of vacuum technology	126	250 - 499
Precheza	Prerov	Man. of chemicals	125	500 - 999
Honeywell Aerospace	Hlubocky	Manufacture of air and spacecraft mach.	123	1,000 - 1,499
Olma	Olomouc	Food industry	118	250 – 499
OP papirna	Olsany	Man. of paper	117	250 - 499
MJM Litovel	Litovel	Man. of feeds for farm animals	96	100 - 199
Meopta	Prerov	Man. of optical instruments	93	2,000 - 2,499
SSI Schäfer	Hranice	Man. of metal structures	92	1,000 - 1,499
Cement Hranice	Hranice	Manufacture of cement	83	100 - 199
Pramet Tools	Sumperk	Man. of machinery	79	500 - 999
Orrero	Litovel	Man. of food	70	200 – 249
Zelezarny – Annahütte	Prostejov	Manufacture of metal products	67	100 - 199
Pars nova	Sumperk	Man. of rail vehicle	64	500 - 999
Ingersoll-Rand CZ	Unicov	Man. of air pumps	64	250 - 499
Makovec	Prostejov	Man. of food	64	500 - 999
Hexpol Compounding	Unicov	Man. of rubbers	62	100 - 199

Regional office Pardubice; Tel: +420 466 616 705; pardubice@czechinvest.org; www.czechinvest.org/pardubicky-kraj





BASIC		
Capital	Pardubice	
Population of capital city (2013)	89,4678	
Total population – region (2012)	516,440	
Labour force - region (2012)	349,944	
Population density	114.0	
Source: Czech Statistical Office, 2013		

GDP IN REGION 2011		
	Total (mil.EUR)	Per capita (EUR)
Pardubice	6,232	12,111
Share of GDP of CR	4.0%	
Regional GDP per capita, EU 27 = 100	65	

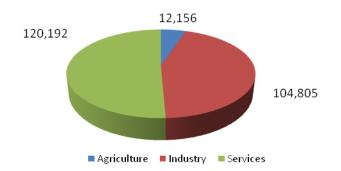
FOREIGN DIRECT INVESTMENT 2011		
Region	EUR ths.	
Pardubice	2,052,049	
Czech Republic Average	6,656,012	

Source: Czech National Bank, CzechInvest, 2013

EMPLOYMENT BY SELECTED SECTORS 2012			
CZ-NACE code	Empl.		
Mining and quarrying			
Manufacturing	78,951		
Electricity, gas, steam and air condit. supply	2,430		
Construction	21,907		
Information and communication	4,479		
Financial and insurance activities	4,773		
TOTAL	237,153		
Source: Czech Statistical Office, 2013			

AVERAGE UNEMPLOYMENT RATE			
	2012	June 2013	
Pardubice Region	7.7	6.5	
Czech Republic	7.0	7.3	
	Source: Czech Statistical Office, 2013		

EMPLOYMENT BY OCCUPATION IN 2012



Source: Czech Statistical Office, 2013

EDUCATION 2012/2013				
	Schools	Students	Graduates	
Training centre	38	5,640	1,521	
Secondary specialized school	64	17,430	3,938	
Higher professional school	10	1,520	346	
University	1	10,506	2,086	
	Source: Ministry of Education, Youth and Sport, 2013			

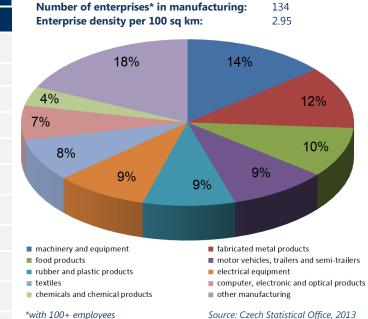
LANGUAGES AT UNIVERSITIES			
Pardubice Region		Students of the language	
English		4,848	
German		475	
	Source: Minis	stry of Education, Youth and Sport, 2012	

Regional office Pardubice; Tel: +420 466 616 705; pardubice@czechinvest.org; www.czechinvest.org/pardubicky-kraj

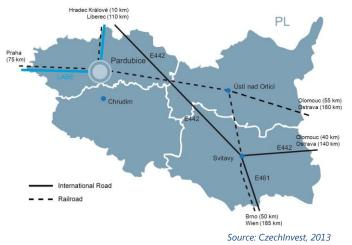


GROSS MONTHLY WAGES (MEDIAN) FOR SELECTED POSITIONS 2012 (EUR)				
Position	Region	CR		
Manufacturing managers in manufacturing	1,933	1, 956		
Mechanical engineers	1,310	1,564		
Electrical engineers	1,468	1,552		
Accountants	1,222	1,336		
Economists	NA	1,600		
Electrical engineering technicians	1,145	1,264		
Mechanical engineering technicians	1,127	1,105		
Secretaries	770	911		
Toolmakers and related workers	801	943		
Mechanical machinery assemblers	631	711		
Electrical and electronic equipment assemblers	649	694		
Manufacturing labourers	620	566		

COMPANIES BY PRODUCTION IN 2011



TRANSPORT INFRASTRUCTURE



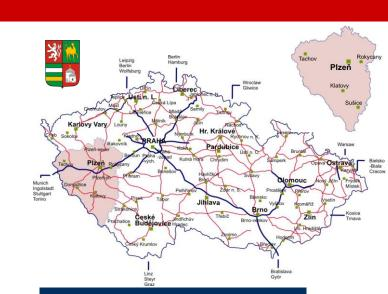
TOP 20 COMPANIES IN MANUFACTURING INDUSTRY (RANKED BY TURNOVER (mil./EUR)

TOP 20 COMPANIES IN MANUFACTURING INDUSTRY (RANKED BY TURNOVER (mil./EUR))					
Company	Location	Sector	Turnover	Employees	
Foxconn	Pardubice	Man. of computer equipment	4,122	3,000 - 3,499	
Iveco	Vysoke Myto	Automotive	515	1,500 - 1,999	
Paramo	Pardubice	Refined petroleum products	483	500 - 999	
Saint - Gobain Adfors	Litomysl	Man. of glass fibres	261	1,500 - 1,999	
Panasonic Automotive Systems	Pardubice	Man. of electronics	234	500 – 999	
Synthesia	Pardubice	Chemical products	225	1,500 - 1,999	
Kiekert	Pardubice	Man. of machinery	220	1,000 - 1,499	
AVX	Lanskroun	Man. of electronic components	202	3,000 - 3,999	
Cerea	Pardubice	Man of food	164	250 – 499	
OEZ	Letohrad	Control apparatus	156	1,500 - 1,999	
Rieter CZ	Usti nad Orlici	Machinery for textile, apparel	123	500 - 999	
SOR Libchavy	Libchavy	Man. of buses	106	500 - 999	
Mlekarna Hlinsko	Hlinsko	Man. of food	96	250 - 499	
CZ Loko	Ceska Trebova	Man. of rail vehicles	93	500 – 999	
Holcim	Prachovice	Man. of civil engineering products	92	250 – 499	
Foxconn Global Services Division	Pardubice	Man. of electronics	77	250 – 499	
Zrud – Masokombinat Policka	Policka	Man. of food	68	250 - 499	
Autoneum	Chocen	Man. of metal products	65	500 – 999	
Korado	Česka Trebova	Man. of radiators and boilers	64	250 – 499	
MWV Svitavy	Svitavy	Man. of paper products	62	250 - 499	

Source: Ministry of Labour and Social Affairs, 2013

TRAVEL DISTANCES			
From	To Prague Airport		
Pardubice	143 km		
Chrudim	153 km		
Svitavy	213 km		
Usti nad Orlici	197 km		

Source: Google Route Planner , 2013



BASIC	

BASIC		
Capital	Plzen	
Population of capital city (2013)	167,472	
Total population – region (2012)	572,687	
Labour force – region (2012)	389,120	
Population density	75.3	
Source: Czech Statistical Office, 2013		

GDP IN REGION 2011				
	Total (mil.EUR)	Per capita (EUR)		
Plzen	7,572	13,280		
Share of GDP of CR	4.8%			
Regional GDP per capita, EU 27 = 100	72			

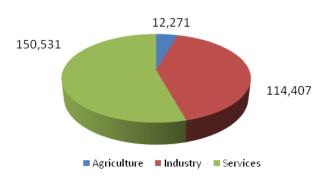
FOREIGN DIRECT INVESTMENT 2011			
Region EUR ths.			
Plzen	2,883,982		
Czech Republic Average 6,656,012			

Source: Czech National Bank, CzechInvest, 2013

EMPLOYMENT BY SELECTED SECTORS 2012		
CZ-NACE code	Empl.	
Mining and quarrying	1,444	
Manufacturing	82,427	
Electricity, gas, steam and air condit. supply	2,878	
Construction	24,730	
Information and communication	5,579	
Financial and insurance activities	5,591	
TOTAL	277,209	
Source: Cz	ech Statistical Office, 2013	

AVERAGE UNEMPLOYMENT RATE				
2012 June 2013				
Plzen Region	4.8	5.9		
Czech Republic 7.0 7.3				
Source: Czech Statistical Office, 2013				

EMPLOYMENT BY OCCUPATION IN 2012



Source: Czech Statistical Office, 2013

EDUCATION 2012/2013				
	Schools	Students	Graduates	
Training centre	30	5,284	1,687	
Secondary specialized school	52	18,385	3,626	
Higher professional school	5	1,546	396	
University	1	14,801	3,719	
Source: Ministry of Education, Youth and Sport, 2013				

LANGUAGES AT UNIVERSITIES		
Students of the language		
4,418		
1,436		

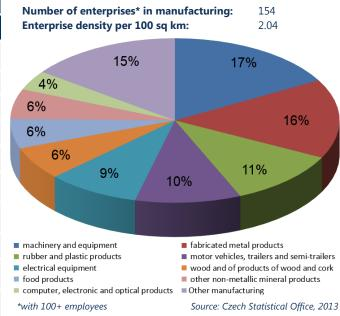
Source: Ministry of Education, Youth and Sport, 2012



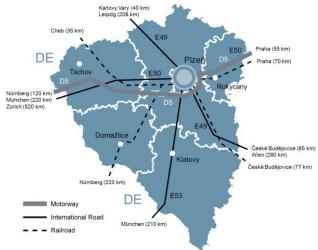


GROSS MONTHLY WAGES (MEDIAN) FOR SELECTED POSITIONS 2012 (EUR)			
Position	Region	CR	
Manufacturing managers in manufacturing	1,826	1,956	
Mechanical engineers	1,580	1,564	
Electrical engineers	NA	1,552	
Accountants	NA	1,336	
Economists	NA	1,600	
Electrical engineering technicians	1,230	1,264	
Mechanical engineering technicians	1,083	1,105	
Secretaries	NA	911	
Toolmakers and related workers	956	943	
Mechanical machinery assemblers	NA	711	
Electrical and electronic equipment assemblers	NA	694	
Manufacturing labourers	566	566	

COMPANIES BY PRODUCTION IN 2011



TRANSPORT INFRASTRUCTURE



Source: CzechInvest, 2013

TOP 20 COMPANIES IN MANUFACTURING INDUSTRY (RANKED BY TURNOVER (mil./EUR))

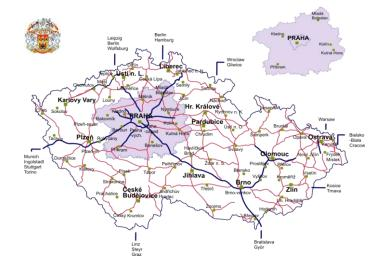
TOP 20 COMPANIES IN MANOPACTORING INDUSTRY (RANKED BY TURNOVER (INIL/EUR))				
Location	Sector	Turnover	Employees	
Plzen	Electronics	1,242	1,500 - 1,999	
Plzen	Air conditioning	376	500 – 999	
Plzen	Man. of engines and turbines	311	1,000 - 1,499	
Plzen	Man. of railway locomotives and rolling stock	217	1,000 - 1,499	
Plzen	Man. of steam generators	213	1,000 - 1,499	
Tachov	Man. of automotive equipment	204	1,500 - 1,999	
Rokycany	Automotive	189	2,000 – 2,499	
Plzen	Automotive	176	1,500 - 1,999	
Prestice	Man. of automotive components	153	1,500 - 1,999	
Plzen	Automotive	113	1,000 - 1,499	
Plzen	Man. of ceramic tiles	147	1,000 - 1,499	
Plzen	Man. of electric motors	133	1,000 - 1,499	
Plzen	Man. of food	115	250 – 499	
Bor	Automotive	110	1,000 - 1,499	
Mesto Touskov	Automotive	98	500 – 999	
Rokycany	Man. of electronic components	90	250 - 499	
Plana	Sawmilling of wood	81	200 – 249	
Plzen	Beverages	80	200 - 249	
Klatovy	Man. of food	80	250 - 499	
Prestice	Man. of electronic components	78	1,500 - 1,999	
	Plzen Plana Plzen Plana Plzen Plana Plzen Plana Plana	Number of the sector of the	PlzenElectronics1,242PlzenAir conditioning376PlzenMan. of engines and turbines11PlzenMan. of railway ocomotives and olling stock217PlzenMan. of steam generators213TachovMan. of automotive generators204RokycanyAutomotive olmonient189PlzenMan. of automotive 	

Source: Ministry of Labour and Social Affairs, 2013

TRAVEL DISTANCES			
From	To Prague Airport		
Plzen	87 km		
Domazlice	144 km		
Klatovy	125 km		
Rokycany	75 km		

Source: Google Route Planer, 2013





BASIC		
Capital	Prague	
Population of capital city (2013)	1,246,780	
Total population – region (2012)	1,246,780	
Labour force – region (2012)	853,658	
Population density 2,519		
Source: Czech Statistical Office, 2013		

GDP IN REGION 2011			
	Total (mil.EUR)	Per capita (EUR)	
Prague	39,579	31,244	
Share of GDP of CR	25.3%		
Regional GDP per capita, EU 27 = 100	173		

FOREIGN DIRECT INVESTMENT 2011

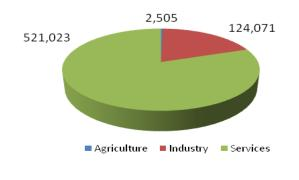
Region	EUR ths.
Prague	48,712,800
Czech Republic Average	6,656,012

Source: Czech National Bank, CzechInvest, 2013

EMPLOYMENT BY SELECTED SECTORS 2012		
CZ-NACE code	Empl.	
Mining and quarrying	988	
Manufacturing	57,793	
Electricity, gas, steam and air condit. supply	5,567	
Construction	55,401	
Information and communication	44,369	
Financial and insurance activities	40,454	
TOTAL	647,599	
Source: Czech Statistical Office, 2013		

AVERAGE UNEMPLOYMENT RATE				
2012 June 2013				
Prague Region	3.1	4.7		
Czech Republic	7.0	7.3		
Source: Czech Statistical Office, 2013				

EMPLOYMENT BY OCCUPATION IN 2012



Source: Czech Statistical Office, 2013

EDUCATION 2012/2013			
	Schools	Students	Graduates
Training centre	57	8,389	2,369
Secondary specialized school	169	56,000	10,731
Higher professional school	40	6,296	1,363
University	33	155,170	38,105

Source: Ministry of Education, Youth and Sport, 2013

LANGUAGES AT UNIVERSITIES			
Region Central Bohemia Students of the language			
English		47,406	
German		13,231	
Source: Ministry of Education, Youth and Sport, 2012			

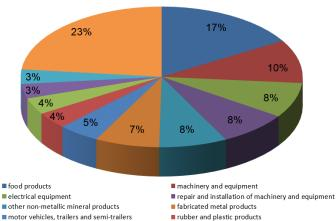


GROSS MONTHLY WAGES (MEDIAN) FOR SELECTED POSITIONS 2012 (EUR)			
Position	Region	CR	
Manufacturing managers in manufacturing	2,038	1,956	
Mechanical engineers	1,752	1,564	
Electrical engineers	1,754	1,552	
Accountants	NA	1,336	
Economists	1,930	1,600	
Electrical engineering technicians	1,229	1,264	
Mechanical engineering technicians	1,213	1,105	
Secretaries	1,025	911	
Toolmakers and related workers	944	943	
Mechanical machinery assemblers	604	711	
Electrical and electronic equipment assemblers	863	694	
Manufacturing labourers	376	566	

Source: Ministry of Labour and Social Affairs, 2013

TRAVEL DISTANCES		
From	To Prague Airport	
Prague-City Center	18 km	
Source: Google Route Planner, 2013		

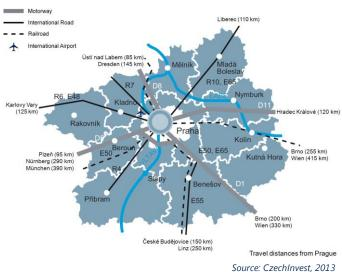
COMPANIES BY PRODUCTION IN 2011Number of enterprises* in manufacturing:210**Enterprise density per 100 sq km:42.40



computer, electronic and optical products
 printing and reproduction of recorded media
 with 100+ employees
 **a lot of companies have its headquarters located in Prague, yet

having production facility in other region

TRANSPORT INFRASTRUCTURE



TOP 20 COMPANIES IN MANUFACTURING INDUSTRY (RANKED BY TURNOVER (mil./EUR))				
Company	Location	Sector	Turnover	Employees
Siemens	Prague	Man. of turbines	1,077	5,000 – 9,999
ABB	Prague	Man. of engines	467	3,000 - 3,999
Nestle	Prague	Man. of food	440	2,000 - 2,499
Mitas	Prague	Man. of tyres	438	2,500 – 2,999
Kraft Foods	Prague	Man. of food	436	500 - 999
Visteon – Autopal	Prague	Man. of lighting and cooling equipment	404	1,000 - 1,499
Hills Pet Nutrition Manufacturing	Prague	Man. of pet food	323	100 - 199
Zentiva	Prague	Man. of pharmaceuticals	256	1,000 - 1,499
Coca-Cola HBC	Prague	Man. of beverages	250	1,000 - 1,499
Unilever	Prague	Man. of food	223	250 - 499
Linde Gas	Prague	Man. of technical gases	219	500 - 999
Eaton Elektrotechnika	Prague	Mna. of electronic devices	218	1,000 - 1,499
Opavia LU	Prague	Man. of food	192	1,000 - 1,499
Saint-Gobain Construction Products	Prague	Man. of construction products	179	500 - 999
Prakab	Prague	Man. of wires	173	250 - 499
Mlekarna Pragolaktos	Prague	Man. of food	170	100 - 199
Honeywell	Prague	Man. of electronics	134	2,000 - 2,499
Danone	Prague	Man. of food	133	250 - 499
Kimberly Clark	Prague	Man. of medical tools	115	500 - 999

products

Prague

Cemex

Man. of construction

111

250 - 499

SOUTH BOHEMIA REGION

Regional Office for South Bohemia region: tel: +420 387 962 413 - 6; ceskebudejovice@czechinvest.org; www.czechinvest.org/jihocesky-kraj





P		C	IC
•	А	•)	

Ceske Budejovice		
93,467		
636,611		
432,589		
63.2		
Source: Czech Statistical Office, 2013		

GDP IN REGION 2011			
	Total (mil.EUR)	Per capita (EUR)	
South Bohemia	7,992	12,470	
Share of GDP of CR	5.1%		
Regional GDP per capita, EU 27 = 100	68		

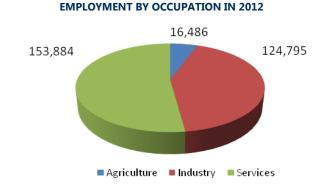
FOREIGN DIRECT INVESTMENT 2011RegionEUR ths.South Bohemia3,446,584Czech Republic Average6,656,012

Source: Czech National Bank, CzechInvest, 2013

EMPLOYMENT BY SELECTED SECTORS 2012		
CZ-NACE code	Empl.	
Mining and quarrying	868	
Manufacturing	83,182	
Electricity, gas, steam and air condit. supply	6,586	
Construction	32,132	
Information and communication	4,389	
Financial and insurance activities	7,556	
TOTAL	295,165	
Source: Czech Statistical Office, 2013		

AVERAGE UNEMPLOYMENT RATE					
2012 June 2013					
South Bohemia Region	5.7	5.9			
Czech Republic	7.0	7.3			

Source: Czech Statistical Office, 2013



Source: Czech Statistical Office, 2013

EDUCATION 2012/2013			
South Bohemia Region	Schools	Students	Graduates
Training centre	40	6,879	2,006
Secondary specialized school	77	23,554	5,103
Higher professional school	17	2,010	384
University	4	17,011	3,619
Course: Ministry of Education Vouth and Sport 2012			

Source: Ministry of Education, Youth and Sport, 2013

LANGUAGES AT UNIVERSITIES		
South Bohemia Region	Students of the language	
English	7,754	
German	3,499	
German	3,499	

Source: Ministry of Education, Youth and Sport, 2012

SOUTH BOHEMIA REGION

Regional Office for South Bohemia region: tel: +420 387 962 413 - 6; ceskebudejovice@czechinvest.org; www.czechinvest.org/jihocesky-kraj



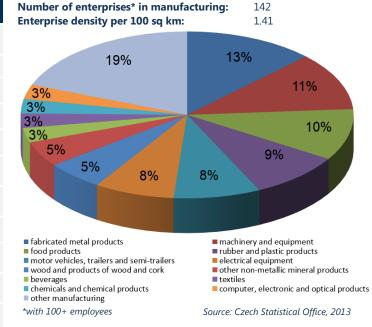
GROSS MONTHLY WAGES (MEDIAN) FOR SELECTED POSITIONS 2012 (EUR)			
Position	Region	CR	
Manufacturing managers in manufacturing	1,619	1,956	
Mechanical engineers	NA	1,564	
Electrical engineers	1,912	1,552	
Accountants	1,190	1,336	
Economists	NA	1,600	
Electrical engineering technicians	NA	1,264	
Mechanical engineering technicians	1,214	1,105	
Secretaries	835	911	
Toolmakers and related workers	935	943	
Mechanical machinery assemblers	994	711	
Electrical and electronic equipment assemblers	620	694	
Manufacturing labourers	NA	566	

Source: Ministry of Labour and Social Affairs, 2013

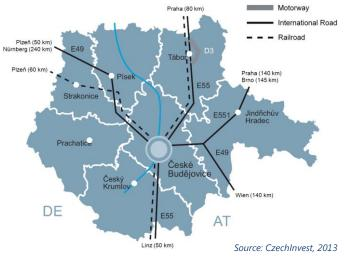
TRAVEL DISTANCES		
From	To Prague Airport	
Ceske Budejovice	165 km	
Tabor	114 km	
Jindrichuv Hradec	157 km	
Pisek	116 km	
Source: (Socale Poute Planner 2013	

Source: Google Route Planner, 2013

COMPANIES BY PRODUCTION IN 2011



TRANSPORT INFRASTRUCTURE



TOP 20 COMPANIES IN MANUFACTURING INDUSTRY (RANKED BY TURNOVER (mil./EUR))

TOP 20 COMPANIES IN MANOPACTORING INDUSTRY (RANKED BY TORNOVER (MIL/EUR))				
Company	Location	Sector	Turnover	Employees
Robert Bosch	Ceske Budejovice	Man. for motor vehicles	411	2,500 – 2,999
Madeta	Ceske Budejovice	Operation of dairies	206	1,500 - 1,999
Viscofan CZ	Ceske Budejovice	Man. of plastic plates, sheets, tubes	199	500 - 999
Dura Automotive	Blatna	Man. for motor vehicles	178	1,000 - 1,499
Faurecia Automotive CR	Pisek	Man. of automotive parts	162	500 - 999
TRW - DAS	Dacice	Man. for motor vehicles	138	1,000 - 1,499
Schneider Electric	Pisek	Man. of control apparatus	135	500 - 999
Linde Pohony	Cesky Krumlov	Man. for motor vehicles	131	250 - 499
s.n.o.p. cz	Pisek	Man. of metal products	115	500 - 999
Blackdzaar	Ceske Budejovice	Man. of fats	107	1 - 5
Budejovicky Budvar	Ceske Budejovice	Man. of beer	90	500 - 999
Magna Cartech	Ceske Velenice	Powder metallurgy	88	500 - 999
Groz - Beckert Czech	Ceske Budejovice	Machinery for textile, leather	87	1,000 - 1,499
Faurecia Components	Pisek	Man. of chemical products	86	250 - 499
Engel strojirenska	Kaplice	Man. of ovens, furnaces	80	500 - 999
Heluz	Dolni Bukovsko	Man. of bricks	69	250 - 499
Intersnack	Choustnik	Manufacture of food	63	250 - 499
EGEM	Ceske Budejovice	Electric. distribution and control apparatus	60	250 - 499
JIP – Papirny Vetrni	Vetrni	Man. of paper	60	500 - 999
Johnson Control Fabrics Strakonice	Strakonice	Man. for automotive equipment	60	500 - 999

Source: Bisnode, Company Monitor, 2013

SOUTH MORAVIA REGION

Regional office South Moravia; Tel: +420 543 422 780-786; brno@czechinvest.org; www.czechinvest.org/jihomoravsky-kraj





BASIC		
Capital	Brno	
Population of capital city (2013)	378,327	
Total population - region (2012)	1,168,650	
Labour force – region (2012)	793,960	
Population density	159.4	
Source: Czech Statistical Office, 2013		

GDP IN REGION 2011			
	Total (mil.EUR)	Per capita (EUR)	
South Moravia	16,110	13,871	
Share of GDP of CR	10.3%		
Regional GDP per capita, EU 27 = 100	75		

FOREIGN DIRECT INVESTMENT 2011 Region EUR ths. South Moravia 6,186,535

Czech Republic Average

Source: Czech National Bank, CzechInvest, 2013

6,656,012

EMPLOYMENT BY SELECTED SECTORS 2012		
CZ-NACE code Empl.		
Mining and quarrying	1,657	
Manufacturing	139,647	
Electricity, gas, steam and air condit. supply	5,576	
Construction	46,435	
Information and communication	16,186	
Financial and insurance activities	14,021	
TOTAL	537,741	
Source: Czech Statistical Office, 2013		

AVERAGE UNEMPLOYMENT RATE				
2012 June 2013				
South Moravia Region	8.1	7.8		
Czech Republic	7.0	7.3		
Source: Czech Statistical Office, 2013				





EDUCATION 2012/2013 South Moravia Region Schools Students Graduates **Training centre** 64 11,411 3,429 Secondary specialized 127 41,227 9,038 school **Higher professional** 13 3,376 984 school University 13 79,319 18,673

Source: Ministry of Education, Youth and Sport, 2013

LANGUAGES AT UNIVERSITIES		
Students of the language		
24,561		
5,315		

Source: Ministry of Education, Youth and Sport, 2012

SOUTH MORAVIA REGION

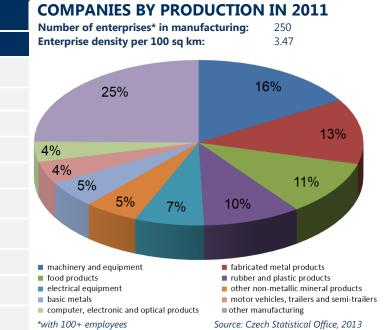
Regional office South Moravia; Tel: +420 543 422 780-786; brno@czechinvest.org; www.czechinvest.org/jihomoravsky-kraj



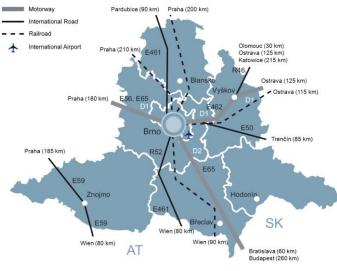
GROSS MONTHLY WAGES (MEDIAN) FOR SELECTED POSITIONS 2012 (EUR)			
Position	Region	CR	
Manufacturing managers in manufacturing	1,906	1,956	
Mechanical engineers	1,343	1,564	
Electrical engineers	NA	1,552	
Accountants	1,248	1,336	
Economists	NA	1,600	
Electrical engineering technicians	1,249	1,264	
Mechanical engineering technicians	1,004	1,105	
Secretaries	806	911	
Toolmakers and related workers	839	943	
Mechanical machinery assemblers	NA	711	
Electrical and electronic equipment assemblers	751	694	
Manufacturing labourers	587	566	
	10		

Source: Ministry of Labour and Social Affairs, 2013

TRAVEL DISTANCES			
From	To Prague Airport	To Brno Airport	
Brno	227 km	10 km	
Hodonin	292 km	74 km	
Blansko	253 km	39 km	
Znojmo	224 km	72 km	
	Source: Google Route	e Planner, 2013	



TRANSPORT INFRASTRUCTURE



Source: CzechInvest, 2013

TOP 20 COMPANIES IN MANUFACTURING INDUSTRY (RANKED BY TURNOVER (mil./EUR))

TOP 20 COMPANIES IN MANUFACTURING INDUSTRY (RANKED BY TURNOVER (MIL/EUR))				
Company	Location	Sector	Turnover	Employees
Inventec	Modřice	Manufacture of electronics	687	250 - 499
Wistron InfoComm	Brno	Manufacture of electronics	412	250 - 499
FEI Czech Republic	Brno	Manufacture of electronics	270	500 - 999
Tyco Electronics	Kuřim	Manufacture of electronics	269	2,000 – 2,499
Pegas Nonwovens	Znojmo	Man. of textiles	193	250 – 499
Českomoravský cement	Mokrá- Horákov	Man. of cement	181	500 – 999
Afeed CZ	Hustopeče	Man. of pet food	173	50 – 99
Lear Corporation	Vyškov	Man. of automotive equipment	162	1,000 - 1,499
Penam	Brno	Man. of food	161	2,500 - 2,999
United Business	Brno	Man. of food	154	n/a
Moravskoslezské cukrovary	Hrušovany nad Jevišovkou	Man. of food	150	500 – 999
SaZ	Hodonín	Man. of rail and road engineering	144	25 – 49
Hartmann - Rico	Veverská Bítýška	Man. of pharma. preparations	135	1,000 - 1,499
Nová Mosilana	Brno	Manufacture of wool yarns and textiles	116	500 - 999
Otis	Břeclav	Man. of lifts	114	500 - 999
Juli Motorenwerk	Moravany	Man. of elecrtic engines	103	250 - 499
IFE-CR, a.s.	Modřice	Mna. of rail equipment	93	500 - 999
1CSC Precision Tubes	Brno	Man.of mining materials	91	200 - 249
Daikin Device	Brno	Mna. of compressors	91	250 - 499
Gumotex	Břeclav	Man. of automotive equipment	90	1,000 - 1,499





_		-	
	Δ	S	IC
-	-	-	~

DASIC		
Capital		Usti nad Labem
Population of capital (2013)	city	93,747
Total population – re (2012)	gion	826,764
Labour force – regior	n (2012)	565,770
Population density		156.6
	Source: Czech	Statistical Office, 2013

GDP IN REGION 2011				
	Total (mil.EUR)	Per capita (EUR)		
Usti	9,863	11,789		
Share of GDP of CR	6.3%			
Regional GDP per capita, EU 27 = 100	64			

FOREIGN DIRECT INVESTMENT 2011RegionEUR ths.Usti3,376,666Czech Republic Average6,656,012

Source: Czech National Bank, CzechInvest, 2013

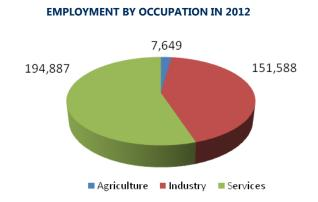
LMPEOTWENT BY SELECTED SECTORS 2012		
CZ-NACE code	Empl.	
Mining and quarrying	7,942	
Manufacturing	95,022	
Electricity, gas, steam and air condit. supply	7,242	

EMPLOYMENT BY SELECTED SECTORS 2012

and air condit. supply	7,242
Construction	37,164
Information and communication	3,483
Financial and insurance activities	6,104
TOTAL	354,123

Source: Czech Statistical Office, 2013

AVERAGE UNEMPLOYMENT RATE				
	2012	June 2013		
Usti Region	10.8	10.9		
Czech Republic	7.0	7.3		
Source: Czech Statistical Office, 2013				



Source: Czech Statistical Office, 2013

EDUCATION 2012/2013				
Usti Region	Schools	Students	Graduates	
Training centre	53	9,783	2,293	
Secondary specialized school	88	28,079	5,283	
Higher professional school	9	2,369	560	
University	1	9,971	2,072	

Source: Ministry of Education, Youth and Sport, 2013

LANGUAGES AT UNIVERSITIES			
Usti Region	Students of the language		
English	5,093		
German	2,660		

Source: Ministry of Education, Youth and Sport, 2012

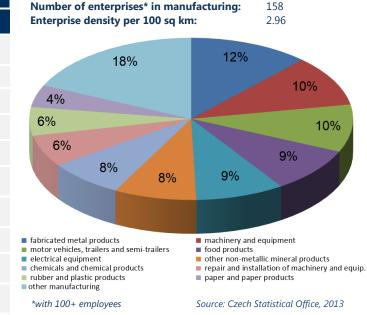


GROSS MONTHLY WAGES (MEDIAN) FOR SELECTED POSITIONS 2012 (EUR)			
Position	Region	CR	
Manufacturing managers in manufacturing	1,826	1,956	
Mechanical engineers	1,582	1,564	
Electrical engineers	1,937	1,552	
Accountants	1,191	1,336	
Economists	1,790	1,600	
Electrical engineering technicians	1,493	1,264	
Mechanical engineering technicians	1,211	1,105	
Secretaries	811	911	
Toolmakers and related workers	933	943	
Mechanical machinery assemblers	768	711	
Electrical and electronic equipment assemblers	NA	694	
Manufacturing labourers	580	566	

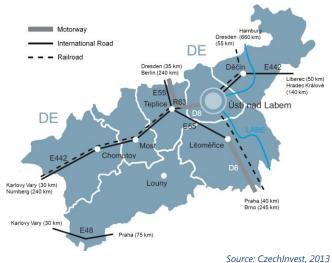
Source: Ministry of	Labour and	l Social Affai	rs, 2013
---------------------	------------	----------------	----------

TRAVEL DISTANCES	
From	To Prague Airport
Usti nad Labem	90 km
Decin	105 km
Chomutov	80 km
Teplice	87 km

COMPANIES BY PRODUCTION IN 2011



TRANSPORT INFRASTRUCTURE



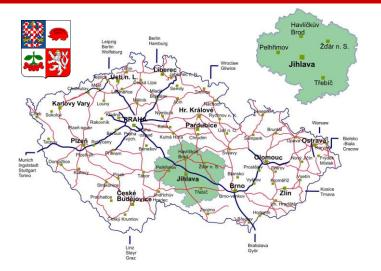
Source: Google Route Planner, 2013

TO

Company	Location	Sector	Turnover	Employees
Unipetrol RPA	Litvinov	Petroleum products	4,286	1,500 - 1,999
Preol	Lovosice	Petroleum products	433	100 - 199
Ceska Rafinerska	Litvinov	Petroleum products	394	500 - 999
Mondi steti	Steti	Manufacture of paper	384	500 – 999
AGC Flat Glass Czech	Teplice	Manufacture of glass	297	500 - 999
Armex Oil	Decin	Petroleum products	229	25 - 49
Lovochemie	Lovosice	Man. of fertilizers	227	500 - 999
Panasonic Liquid Crystal Display	Stankovice	Man. of electronics	209	0
Pierburg	Usti nad Labem	Automotive industry	191	250 – 499
Spolek pro chemickou a hutni vyrobu	Usti nad Labem	Man. of chemicals	190	500 - 999
Constellium Extrusions Decin	Decin	Man. of aluminium components	186	500 – 999
Sandvik Chomutov Precision Tubes	Chomutov	Man. of metal products	186	500 - 999
Benteler Automotive	Rumburk	Automotive industry	160	500 - 999
AGC Automotive	Bilina	Automotive industry	155	1,500 - 1,999
Kyocera Solar Europe	Kadan	Man. of electronics	126	250 - 499
Trcz	Lovosice	Man. of automotive components	116	500 – 999
Toyoda Gosei Czech	Klasterec nad Ohri	Automotive industry	101	500 - 999
FTE automotive Czechia	Podborany	Automotive industry	85	500 – 999
Aperam Stainless Services & Solution Tubes	Usti nad Labem	Man. of tubes, pipes	84	100 - 199
Magna Seating	Chomutov	Man. of automotive components	83	500 - 999

- - - - -





BASIC	
Capital	Jihlava
Population of capital city (2013)	50,598
Total population – region (2012)	511,207
Labour force - region (2012)	346,672
Population density	75.8
Source: Czec	ch Statistical Office, 2013

GDP IN REGION 2011		
	Total (mil.EUR)	Per capita (EUR)
Vysocina	6,254	12,335
Share of GDP of CR	4.0%	
Regional GDP per capita, EU 27 = 100	66	

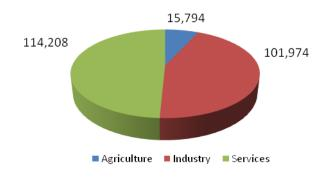
FOREIGN DIRECT INVESTMENT 2011RegionEUR ths.Vysocina1,929,983Czech Republic Average6,656,012

Source: Czech National Bank, CzechInvest, 2013

EMPLOYMENT BY SELECTED SECTORS 2012		
CZ-NACE code	Empl.	
Mining and quarrying	1,847	
Manufacturing	75,140	
Electricity, gas, steam and air condit. supply	2,753	
Construction	19,830	
Information and communication	2,998	
Financial and insurance activities	4,020	
TOTAL	232,063	
Source: Cz	ech Statistical Office, 2013	

AVERAGE UNEMPLOYMENT RATE		
	2012	June 2013
Vysocina Region	6.4	6.8
Czech Republic	7.0	7.3
Source: Czech Statistical Office, 2013		

EMPLOYMENT BY OCCUPATION IN 2012



Source: Czech Statistical Office, 2013

EDUCATION 2012/2013			
Vysocina Region	Schools	Students	Graduates
Training centre	40	5,564	1,797
Secondary specialized school	65	18,369	4,106
Higher professional school	13	1,597	368
University	2	3,249	939

Source: Ministry of Education, Youth and Sport, 2013

LANGUAGES AT UNIVERSITIES	
Vysocina Region	Students of the language
English	2,258
German	1,336
German	1,550

Source: Ministry of Education, Youth and Sport, 2012



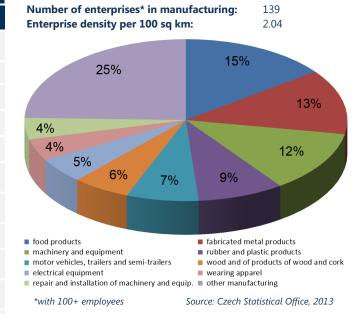
GROSS MONTHLY WAGES (MEDIAN) FOR SELECTED POSITIONS 2012 (EUR)			
Position	Region	CR	
Manufacturing managers in manufacturing	2,355	1,956	
Mechanical engineers	1,299	1,564	
Electrical engineers	1,951	1,552	
Accountants	1,208	1,336	
Economists	1,183	1,600	
Electrical engineering technicians	1,536	1,264	
Mechanical engineering technicians	1,087	1,105	
Secretaries	767	911	
Toolmakers and related workers	879	943	
Mechanical machinery assemblers	1 079	711	
Electrical and electronic equipment assemblers	855	694	
Manufacturing labourers	NA	566	

Source: Ministry of Labour and Social Affairs, 2013

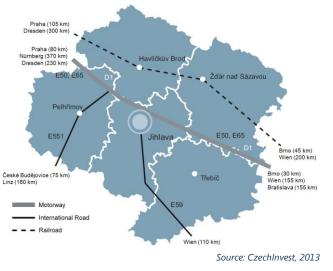
TRAVEL DISTANCES		
From	To Prague Airport	To Brno Airport
Jihlava	149 km	93 km
Havlickuv Brod	140 km	111 km
Zdar nad Sazavou	177 km	88 km
Trebic	183 km	75 km

Source: Google Route Planner, 2013

COMPANIES BY PRODUCTION IN 2011



TRANSPORT INFRASTRUCTURE



TOP 20 COMPANIES IN MANUFACTURING INDUSTRY (RANKED BY TURNOVER (mil./EUR))

	IN WANOFACT		ANKED BY IU	RNOVER (MIL/EUR))
Company	Location	Sector	Turnover	Employees
Bosch Diesel	Jihlava	Manufacture for motor vehicles	710	4,000 - 4,999
Automotive Lighting	Jihlava	Man. of electric lighting equip.	288	1,000 - 1,499
Kronospan	Jihlava	Man. of veneer sheets	216	250 - 499
Kostelecke uzeniny	Kostelec	Man. of food	192	1,500 - 1,999
Valeo Compressor	Humpolec	Man. of pumps, compressors	180	500 – 999
Futaba	Havlickuv Brod	Manufacture for motor vehicles	158	500 – 999
Mann + Hummel	Nova Ves	Manufacture of machinery	153	500 – 999
ZZN Pelhřimov	Pelhrimov	Man. of feeds for farm animals	145	200 – 249
Stora Enso Timber	Zdirec	Sawmilling of wood	143	250 – 499
CTP Invest	Humpolec	Manufacture for motor vehicles	142	100 - 199
Draka Kabely	Velke Mezirici	Man. of wires	142	250 – 499
Zdas	Zdar nad Sazavou	Manufacture of iron	131	2,500 – 2,999
Kronospan OSB	Jihlava	Manufacture of veneer sheets	127	50 – 99
Cooper - Standard Automotive	Zdar nad Sazavou	Manufacture for motor vehicles	123	500 - 999
I & C International	Trebic	Manufacture of taps	109	1,000 - 1,499
IMI International	Humpolec	Manufacture of taps	97	500 – 999
Edscha Automotive	Kamenice nad Lipou	Automotive industry	83	250 - 499
Drevozpracujici druzstvo	Lukavec	Manufacture of veneer sheets	80	500 – 999
Agropodnik	Jihlava	Man. of chemic. products	74	10 - 19
Moravske Kovarny	Jihlava	Man. of metal Products	62	500 - 999





BASIC
DADIC

BASIC	
Capital Z	Ilin
Population of capital city (2013) 7	75,555
Total population - region5(2012)5	587,693
Labour force – region (2012) 4	100,072
Population density 1	.49.2
Source: Czech St	tatistical Office, 2013

GDP IN REGION 2011

	Total (mil.EUR)	Per capita (EUR)
Zlin	7,419	12,554
Share of GDP of CR	4.7%	
Regional GDP per capita, EU 27 = 100	68	

 FOREIGN DIRECT INVESTMENT 2011

 Region
 EUR ths.

 Zlin
 1,932,869

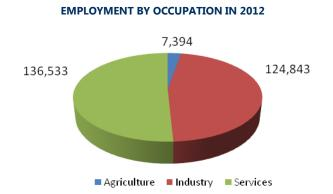
Czech Republic Average

Source: Czech National Bank, CzechInvest, 2013

6,656,012

EMPLOYMENT BY SELECTED SECTORS 2012		
CZ-NACE code	Empl.	
Mining and quarrying		
Manufacturing	96,894	
Electricity, gas, steam and air condit. supply	1,707	
Construction	22,955	
Information and communication	3,236	
Financial and insurance activities	4,185	
TOTAL	268,770	
Source: Cze	ech Statistical Office, 2013	

AVERAGE UNEMPLOYMENT RATE			
	2012	June 2013	
Zlin Region	7.4	7.5	
Czech Republic	7.0	7.3	
Source: Czech Statistical Office, 2013			



Source: Czech Statistical Office, 2013

EDUCATION 2012/2013			
Zlin Region	Schools	Students	Graduates
Training centre	36	5,526	1,748
Secondary specialized school	68	21,335	5,363
Higher professional school	12	1,280	288
University	2	12,656	3,871

Source: Ministry of Education, Youth and Sport, 2013

LANGUAGES AT UNIVERSITIES	
Students of the language	
5,762	
807	

Source: Ministry of Education, Youth and Sport, 2012

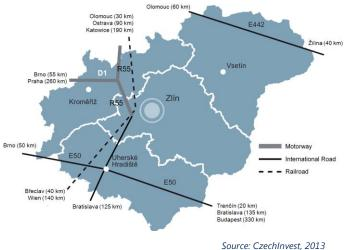


GROSS MONTHLY WAGES (MEDIAN) FOR SELECTED POSITIONS 2012 (EUR)		
Position	Region	CR
Manufacturing managers in manufacturing	1,427	1,956
Mechanical engineers	NA	1,564
Electrical engineers	NA	1,552
Accountants	NA	1,336
Economists	1,349	1,600
Electrical engineering technicians	NA	1,264
Mechanical engineering technicians	1,023	1,105
Secretaries	NA	911
Toolmakers and related workers	813	943
Mechanical machinery assemblers	776	711
Electrical and electronic equipment assemblers	646	694
Manufacturing labourers	NA	566

COMPANIES BY PRODUCTION IN 2011

Number of enterprises* in m Enterprise density per 100 so	•
13% 3% 3% 4% 4% 4% 7% 7% 8	20% 17% % 11%
 fabricated metal products food products motor vehicles, trailers and semi-tra computer, electronic and optical products chemicals and chemical products basic metals *with 100+ employees 	

TRANSPORT INFRASTRUCTURE



TOP 20 COMPANIES IN MANUFACTURING INDUSTRY (RANKED BY T	URNOVER (I
---	------------

Company	Location	Sector	Turnover	Employees
Barum Continental	Otrokovice	Man. of rubber tyres and tubes	2,437	3,000 - 3,999
Continental HT Tyres	Otrokovice	Man. of rubber tyres and tubes	530	250 - 499
Continental	Otrokovice	Manufacture of tyres	491	250 - 499
Schott Solar	Valasske Mezirici	Manufacture of el. components	482	20 - 24
Deza	Valasske Mezirici	Man. of chemicals	378	500 – 999
Navos	Kromeriz	Man. of animal feeds	317	250 - 499
Hamé	Kunovice	Manufacture of food	185	500 - 999
CS Cabot	Valasske Mezirici	Man. of chemicals	129	500 - 999
Fatra	Napajedla	Manufacture of plastics	117	1,000 – 1,499
Woco STV	Vsetin	Automotive	111	500 - 999
Česká zbrojovka	Uhersky Brod	Man. of weapons	93	1,000 - 1,499
ON Semicon.	Roznov pod Radhostem	Man. of elec. components	80	1, 000 – 1, 499
MP Krasno	Valasske Mezirici	Man. of food	77	500 – 999
Indet Safety Systems	Vsetin	Man. of explosives	70	500 – 999
Slovacke strojirny	Uhersky Brod	Man. of lifting equipment	69	500 - 999
Greiner packaging	Slusovice	Man. of plastic packing goods	63	250 - 499
Tajmac ZPS	Zlin	Man. of metal forming mach.	55	500 - 999
Moravia Cans	Bojkovice	Man. of light metal packag.	54	250 - 499
Solartec	Roznov pod Radhostem	Man. of electronics	51	50 – 99
Austin Detonator	Vsetin	Man. of explosives	49	500 - 999

Source: Ministry of Labour and Socia

	23		
From		To Prague Airport	To Brno Airport
Zlin		320 km	93 km
Kromeriz		290 km	61 km
Uherske Hradiste		300 km	73 km
Vsetin		347 km	120 km
	c c		2012

TRAVEL DISTANCES

Source: Google Route Planner, 2013

al Affairs, 2013	Olomouc (30 km) Ostrava (90 km) Katowice (190 km)
	R55.