16. Transport Infrastructure

The Czech Republic possesses one of the most advanced transport networks in Central and Eastern Europe. Its geographical position at the very centre of Europe makes it a natural crossroads for major transit corridors. An extensive network of transport routes serves not only the Czech Republic but also links the country to neighbouring and other European states, and the density of the transport network ranks the Czech Republic among the world's most advanced countries. The significance of the Czech Republic as a transit hub has grown since the Czech Republic became a member of the EU Single Market currently covering the area of 28 countries in Europe with more than 500 million customers in total.

Basic Data on the Transport Infrastructure Network in the Czech Republic

	2009	2010	2011	2012	2013	2014	2015	
Length of constructed railway tracks (km)								
Total	15,677	15,666	15,656	15,636	15,607	15,578	15,570	
Electric	6,703	6,815	6,895	6,903	6,926	6,915	6,939	
Road transport infrastucture								
Total road and motorway network	55,719	55,752	55,742	55,717	55,761	55,748	55,738	
European road network, type E	2,603	2,636	2,634	2,634	2,632	2,627	2,628	
Motorways/expressways in operation	1,099	1,156	1,172	1,193	1,234	1,235	1,236	
Navigable waterways regularly use	d for tran	nsport (km	ı)					
Total length	676	676	676	676	687	687	720	
Air transport infrastructure								
Total number of airports, of which:	88	91	91	91	91	91	91	
Public International	7	7	6	6	6	6	6	
Public Domestic	57	57	58	59	59	58	59	
Private International	7	6	5	5	5	3	3	
Private Domestic	11	12	15	14	14	14	13	

Source: Ministry of Transport, 2017

Density of the Rail and Road Network in 2014 (km per square km)

	Roads	Ranking worldwide	Railroads	Ranking worldwide
Austria	-	-	0.06	13
Czech Republic	1.66	7	0.12	3
Germany	-	-	0.09	6
Hungary	2.10	4	0.08	8
Poland	-	-	0.06	12
Slovak Republic	0.90	13	0.07	9
United Kingdom	-	-	0.06	11

Source: IMD World Competitiveness Yearbook, 1995 - 2017

Total Number of Air Passenger Transport by State in 2015

Country	No. of passengers (arrivals + departures				
Germany	41,077,137				
Austria	22,930,545				
Czech Republic	12,022,191				
Poland	12,291,098 (2014)				
Hungary	10,228,352				
Slovakia	1,569,724				
	Germany Austria Czech Republic Poland Hungary				

Source: Eurostat, 2017

Amsterdam	Beijing	Berlin	Brussels	Budapest	Copenhagen	Dubai
51 / 1:30	3 / 9:20	27 / 1:00	40 / 1:30	19 / 1:25	24 / 1:20	19 / 6:00
Frankfurt	Helsinki	Istanbul	London	Madrid	Moscow	Munich
47 / 1:15	23 / 2:05	26 / 2:35	87 / 1:55	16 / 2:50	57 / 2:35	27 / 0:50
Oslo	Paris	Rome	Seoul	Stockholm	Vienna	Zurich
11 / 2:00	56 / 1:50	30 / 1:45	8 / 10:00	21 / 1:55	32 / 0:55	21 / 1:20

Number of Direct Flights from Prague a Week / Flying Time in Hours

Source: Václav Havel Airport Prague, 2017

Note: Summer flight schedule 2017

Quality of Air Transportation (2016)

Quality of air transportation encourages business development

	Ranking worldwide	Index
Germany	10	8.81
USA	13	8.62
Czech Republic	24	8.03
United Kingdom	30	7.64
Austria	18	8.32
Hungary	44	6.49
Slovenia	54	5.60
Poland	60	3.64
Slovakia	40	6.77
IMD WCV Executive Opinion Survey h	acad an an index from 0 to 10	

IMD WCY Executive Opinion Survey based on an index from 0 to 10 Source: IMD World Competitiveness Yearbook, 1995 - 2017

Driving Distances between Selected Cities within the Czech Republic (km)

	Brno	Ceske Budejovice	Hradec Kralove	Karlovy Vary	Liberec	Olomouc	Ostrava	Plzen	Prague
Brno	Х	190	143	336	243	77	170	294	210
Ostrava	170	358	240	504	340	94	Х	465	377
Prague	210	150	120	129	113	258	376	95	Х

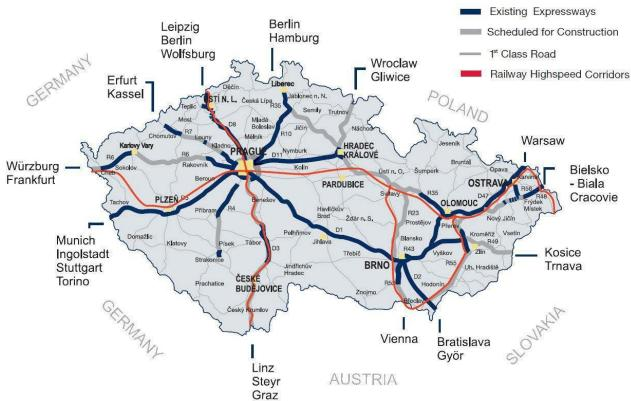
Source: Route planner ViaMichelin, 2017

Driving Distances between Prague and Major European Cities (km)

Amsterdam	Athens	Barcelona	Berlin	Bern	Bratislava	Brussels	Budapest
877	2,005	1,730	349	811	337	913	529
Copenhagen	Dublin	Helsinki	Istanbul	Lisbon	London	Madrid	Marseilles
780	1,898	1,693	1,894	2,775	1,294	2,306	1,371
Milan	Munich	Oslo	Paris	Rome	Stockholm	Vienna	Warsaw
872	384	1,379	1,047	1,302	1,430	309	682

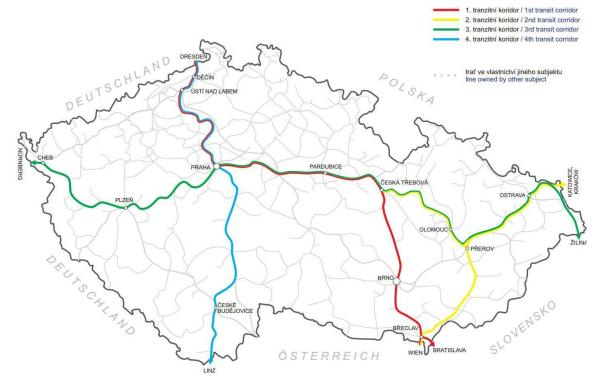
Source: Route planner ViaMichelin, 2017

Road and Motorway Network

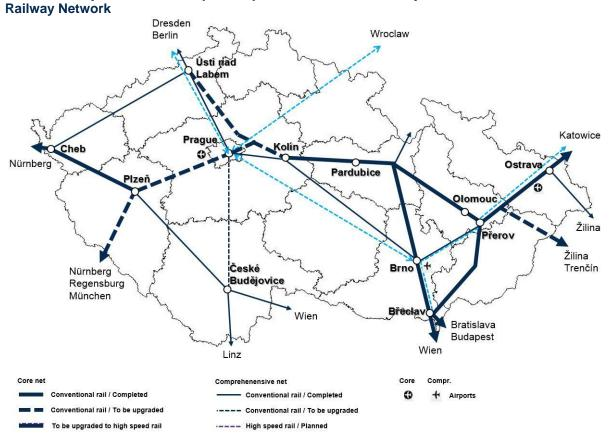


Source: Road and Motorway Directorate of the Czech Republic, 2017

Rail Network and Transit Corridors

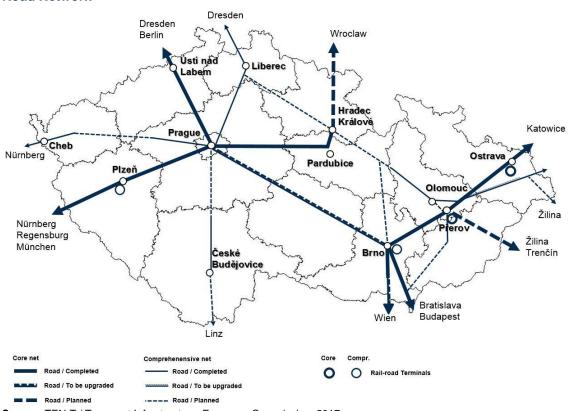


Source: Czech Railways, 2017



Trans-European Network (TEN-T) within the Czech Republic





Source: TEN-T / Transport Infrastructure, European Commission, 2017